


HANDBOOK OF NATIONAL REPORTING

INDICATORS


FOR THE SECOND MEDIUM-TERM PLAN 2013-2017 OF KENYA VISION 2030



MINISTRY OF DEVOLUTION AND PLANNING

November 2014







Government of the Republic of Kenya, 2014

Published by; The Presidency Ministry of Devolution and Planning P.O. Box 30005-00200 Nairobi-Kenya www.devolutionplanning.go.ke

All rights reserved. No part of this publication may be reproduced, stored in a retrieval system, or transmitted in any form or by any means electronic, mechanical, photocopy, recording, scanning or otherwise, without the prior permission in writting of the Government of Kenya.

CONTENTS

FOREWORD	i
ACKNOWLEDGEMENTS	iv - v
INTRODUCTION	• vi - ix
NATIONAL REPORTING FRAMEWORK	
PART I: OUTCOME INDICATORS	1 - 8
PART II: FLAGSHIP MONITORING	10 - 91
PART III: COUNTY AND CONSTITUENCY MONITORING	93 - 96
PART IV: GENDER MONITORING	98
PART V: HUMAN RIGHTS MONITORING	100 - 102

FOREWORD

he Second Handbook of National Reporting has been produced by the Ministry of Devolution and Planning in collaboration with other stakeholders. The handbook will be used for tracking progress of implementation of the Second Medium Term Plan (2013-2017). The handbook is useful in tracking implementation of programmes aimed at realizing the goals of Kenya Vision 2030. State officers and academia, policy and research bodies as well as civil society organizations, the private sector and development partners would find it a useful guide in tracking progress towards delivery of Kenya Vision 2030 commitments.

The handbook is designed to increase accountability and transparency by providing an easy tracking mechanism of the key national economic, social and governance performance outcome indicators. The handbook also helps to monitor progress in implementation of flagship projects through annualized output indicators. In addition, it helps track progress in mainstreaming Climate Change, gender and human rights through specific monitoring indicators.

In preparing the handbook, the Ministry of Devolution and Planning has taken into consideration the Constitution of Kenya, 2010 that brought in new changes in the way the government delivers its services especially with the introduction of devolution as well as the centrality of the principle of public participation in development affairs. Consequently, the handbook has also developed county performance indicators. In addition, the handbook took into consideration, the SMART principle in selection of indicators to ensure that the indicators are simple, measurable, accurate, realistic and time-bound to ensure accurate level of reporting of development trends in the country.

The handbook is a guide for all Public Sector Institutions for the actual implementation of the policies, programmes and projects. It is therefore a very useful tool for tracking progress of implementation and reporting on the performance of specific indicators for the Second Medium Term Plan (2013-2017). The handbook is a tool for the citizens to engage with both the national and county governments on developmental issues. It provides an opportunity for

the citizens to interrogate the impact of the developmental policies, programmes and projects being implemented at the national and county governments.

Preparation of this handbook for the Second MTP (2013-2017) has benefitted from the first handbook of national reporting indicators. The handbook is divided into five parts. Part one consists of seventy-one indicators for monitoring fifty-six key national outcomes selected to reflect the main aspects of the Second MTP 2013-2017, Part two consists of monitoring framework for the flagship projects, Part three consists of indicators for the county and constituency monitoring and part four comprises of the gender monitoring framework, Part five consists of human rights indicators.

In line with the constitutional mandate of county governments as elaborated in Schedule 4 of the constitution, several development functions previously in the docket of the national government have been devolved to the county governments. These include: pre-primary education, agriculture, trade development and regulation, water and sanitation as well as county health services among others. The county governments receive at least 15% of the national revenue in order to provide these services. This handbook addresses itself to this shift, and instead of considering district based indicators, gives attention to county and constituency monitoring indicators. It is believed that this shift will also attract strengthened response from county stakeholders concerned with development tracking at that level.

In this handbook, each flagship project has been broken down into annual implementation components. The flagship projects will be monitored closely and the implementing ministries are required to prepare quarterly reports on their progress. As such, the layout of the projects in the handbook is expected to stimulate interest in monitoring of the projects, and allow feedback to the executing ministries so that they can keep their progress on track such that where additional attention is required, including financial mobilization, appropriate measures can be taken by relevant national departments so that their implementation do not lag behind.

It is my sincere hope that this handbook will be disseminated widely, both at the national and county governments, and used for improved delivery of results. It is also our intention that the government will work with likeminded stakeholders to embrace monitoring through use of this Handbook in the spirit of keeping it accountable and right on track. I trust that this collaboration will be carried out in a healthy and respectable manner to ensure that effective feedback is made to government, and where possible, remedial actions are taken to keep our development initiative on track.

Ally

Ms. Anne Waiguru, OGW Cabinet Secretary Ministry of Devolution and Planning

NATIONAL REPORTING FRAMEWORK OF INDICATORS FOR THE SECOND MEDIUM-TERM PLAN 2013-2017 OF KENYA VISION 2030

ACKNOWLEDGEMENTS

The Ministry of Devolution and Planning plays a key and strategic role within the overall structure of government. Its mandate is to facilitate and coordinate the national development planning process, oversee the implementation of Kenya Vision 2030 and to provide leadership in the implementation of economic policies. The Ministry's functions include the provision of leadership and coordination in preparation of the main national development plan documents and coordination and provision of leadership in the national Monitoring and Evaluation (M&E) framework and the Annual Progress Reports among other functions. It is in keeping with this mandate that the Ministry in consultation with key stakeholders prepared the Second handbook for National Reporting Indicators. The handbook will be used in tracking the progress of implementation of the Second Medium Term Plan (2013-2017). This Handbook greatly benefitted from the first handbook of national reporting indicators that was developed to track the progress of implementation of the First Medium Term Plan (2008-2012).

To identify outcomes, indicators and targets for the Handbook, ministries used their existing Monitoring and Evaluation (M&E) frameworks, work plans with key outcomes of their development programmes and related output, activities and input and strategic plans. Stakeholder forums were also convened where participants provided valuable inputs towards finalization of this handbook for the second MTP (2013-2017). In this regard, I would therefore wish to thank the various technical committees from line ministries and counties that provided the outcomes, indicators and targets that went into the handbook. Special thanks also go to many stakeholders who contributed immensely towards development of this handbook and I look forward to continued collaboration with them in this endeavor.

The UNDP, UNICEF and UN Women provided invaluable support to the preparation and production of this handbook. This support included among others the mainstreaming of climate change indicators, human rights and gender issues in the handbook.

I would also like to specifically mention the contribution of the Economic

Planning Secretary, Mr. Stephen Wainaina, MBS, and the Director of Monitoring and Evaluation Department, Mr. Samson Machuka, whose able leadership and supervision made the successful completion of this assignment possible. Special thanks go to Mr. Hezbourne Mackobongo, Deputy Chief Economist, who has demonstrated commitment in the editing and timely finalization of this handbook of national reporting indicators. The list of persons, to whom the ministry owes gratitude, is endless. I therefore take this opportunity to thank all those who, in very diverse ways, made production of this second handbook of national reporting indicators successful.

Finally, I wish to assure all users that this handbook of national reporting indicators can be found on the Ministry of Devolution and Planning website (www.devolutionplanning.go.ke).

Eng. Peter O. Mangiti Principal Secretary Ministry of State for Devolution and Planning

INTRODUCTION

he second Medium Term Plan (2013-2017) outlines the policies, programmes and projects which the Jubilee government intends to implement during its five year term in order to deliver accelerated and inclusive economic growth, higher living standards, better education and health care, increased job creation, commercialized agriculture, improved manufacturing sector as well as more diversified export in line with its manifesto. The plan will facilitate the realization of Kenya Vision 2030. The MTP is implemented through a series of Ministerial Strategic Plans with their own results framework for achieving the goals of Vision 2030.

Kenya's past policies, development programmes and projects as envisaged in the First MTP and Kenya Vision 2030 have had significant impacts on the citizens for the last one-and-half decade. This has been partly attributed to the establishment and operationalization of a monitoring and evaluation framework. Effective monitoring and evaluation system facilitates tracking of progress and assessment of status of implementation of key policies, programmes and projects and provides mitigation measures for the challenges.

Successful implementation of the Kenya Vision 2030 and the MTPs require an efficient and effective National Monitoring, Evaluation and Reporting (MER) System. The National Integrated Monitoring and Evaluation System (NIMES), is therefore very critical for the country to achieve a middle income economy status by 2030.

It is in light of this that the country developed thirty-one national level monitoring indicators for tracking the progress of implementation of the Economic Recovery Strategy (ERS). With the expiry of the Economic Recovery Strategy (ERS), the government introduced the first Medium Term Plan, with more comprehensive targets for development. The handbook for monitoring the first Medium Term Plan (MTP), consisted of sixty five indicators for monitoring forty-eight key outcomes selected to reflect the main aspects of the MTP that is macroeconomic stability, socio-economic transformation, investing in the people of Kenya, moving the economy up the value chain and transformation of Kenya Political governance systems. Part II was the monitoring for District and Constituency Monitoring. The last

element in the handbook covered the gender monitoring framework, restating the government's commitment to promotion of gender equity in participation in the labor market, school enrolment and access to development services.

This handbook for the Second MTP (2013-2017) is more comprehensive in coverage than other previous tools used in monitoring government plans. The handbook is divided into five parts. Part one consists of seventy-one indicators for monitoring fifty-six key national outcomes selected to reflect the main aspects of the Second MTP 2013-2017, Part two consisted of monitoring framework for the flagship projects, Part three consisted of indicators for the county and constituency monitoring, part four comprises of the gender monitoring framework and part five consists of human rights indicators. Users of the second handbook will continue to note that each flagship project has been broken down into annual implementation components. The flagship projects are monitored closely, and the implementing ministries require quarterly reporting on their progress. As such, the layout of the projects in the handbook should stir distinct interest in monitoring the projects, and allow feedback to the executing ministries so that they can keep their progress on track such that where additional attention is required, including financial mobilization, appropriate measures can be taken by relevant national departments so that their implementation do not lag behind.

This second handbook closely derives from the previous one so as to provide continuity in the effective tracking of progress towards poverty reduction, macroeconomic progress, socio-economic transformation and progress in line with the government goals. The outcome indicators will be tracked through a series of reports produced at the end of each financial year, under the National Integrated Monitoring and Evaluation Systems (NIMES) while the outcome monitoring indicators and reports on Flagship projects will highlight the development activities identified under the respective ministries as flagships. Reports on the Flagship projects will however be produced with greater frequency by the Vision Delivery Secretariat (VDS), at least every quarterly, for informing its board and for other strategic decision making purposes.

In terms of county and constituency indicators, the handbook presents a set of carefully chosen key indicators that would highlight the role of devolved governments and constituencies in local development. County governments control at least 15% of all the national revenue. They are responsible for local trade development and regulation, Agriculture, pre-primary education, water and sanitation as well the

reticulation of electricity among other functions. Many of the county governments have also set up special funds to support some of these sectors. On the other hand, constituency representatives have significant role to play concerning such national funds such as the Constituency Development Fund, the Equalization Fund as well as the UWEZO fund.

Reports based on county and constituency development indicators will go a long way to reveal differentials in development, a concern that may require further resources. Monitoring development at this level would encourage local participation in national issues, and further complement national accountability efforts towards responsible fiscal management in the new devolved governments. This would similarly apply to public resources controlled at the constituency level for development interventions relating to health, education and infrastructure development among others. The constituency reports for instance needs to be disseminated widely to local Members of Parliament, government officers and NGOs operating in the areas in fostering openness and peer reviews. The officers from the Ministry of Devolution and Planning will be responsible for all data aggregation and the production of constituency semi-annual reports. The representatives of national government responsible for coordination of the emerging reports.

To catalyze national efforts towards gender monitoring and the realization of human rights, the two subjects have been widely discussed in the Handbook as well. The Gender monitoring framework will assist stakeholders explore differentials in development in as far as they affect boys and girls or women and men of this country. Further research into relevant baseline data and situational issues is to be generated for these two areas that are relatively still developing within the national development discourse. Kenya is committed to the improvement of its human rights standing as well as gender advancement goals in line with its national and international obligations. Reports on the gender framework as well as human rights development are expected to be produced annually, but more important, the themes should generate further policy analysis and measures to promote them.

This handbook therefore provides the benchmark for a series of monitoring reports that is Annual Reports on Vision 2030 MTP outcomes, the Quarterly Flagship Project Reports, the Semi-annual Constituency Reports and the Quarterly Constituency Financial Reports. These reports are part of the reporting obligations by Public Institutions and NGOs under the National Monitoring and Evaluation framework.

The second Medium Term Plan (2013-2017) outlines the policies, programs and projects which the Jubilee government intends to implement during its five year term in order to deliver accelerated and inclusive economic growth, higher living standards, better education and health care, increased job creation, commercialized agriculture, improved manufacturing sector as well as more diversified export in line with its manifesto. The plan will facilitate the realization of Kenya Vision 2030. The MTP is implemented through a series of Ministerial Strategic Plans with their own results framework for achieving the goals of Vision 2030. The operational link to the ministerial results frameworks are the performance contracts signed by all the CEOs and accounting officers and this second handbook of national reporting indicators.

This handbook is therefore a significant pillar in the performance monitoring of the realization of the Vision 2030 goals. If forms the basis of formulating performance contracts of the public sector institutions since in its development, public officers have been part and parcel of the thinking and the consensus building process. The Handbook actually establishes agreed parameters for ministerial priorities in the national development plan and offers to have their performances at these levels tracked down for effective delivery.

Finally, it should be noted that the second MTP included new priority areas, particularly the development of oil and other mineral resources under the economic pillar. Kenya has recently discovered oil resources as well as deposits of coal, iron ore and other rare earth minerals. Mineral exports are expected to shore up national revenue as well as help close Kenya's balance of trade and all these new areas are included in this second handbook of national reporting indicators. The handbook therefore will play a major role in understanding the degree of effectiveness of the development policies of the government and performance of those responsible for delivering on the Vision 2030.

PART I:

NATIONAL REPORTING FRAMEWORK OUTCOME INDICATORS

101
~
5
4
G
=
>
=
OMEIN
-
2
0
2
TCOME INDIC
-
2
0
-
1
~
~
5
0
>
2
G FRAMEWO
5
5
4
~
-
(2)
\leq
~
2
5
0
0
ш
2
NL REPORTING
-
2
0
=
ATIONAL
RT 1: N/
-
R
A
0
_

DATA SOURCE				Economic Survey	Economic Survey	Economic Survey	Economic Survey	Economic Survey	Economic Survey	Economic Survey	BPS	BPS	BPS	BPS
AGENCY Responsible	for Reporting			TNT	TNT	TNT	TNT	TNT	TNT	TNT	TNT	TNT	TNT	TNT
2017/18	TARGET			10.6	25.7	30.9	1450	5.0	17.8	18.0	6.4	22.8	7.72	6.9
2017														
2016/17	TARGET			9.6	24.8	30.0	1400	5.0	17.5	17.8	-5.1	22.9	28.0	10.3
201	ACTUAL	MENT												
16	TARGET	M DEVELOP		8.7	7.22	28.6	1330	5.0	17.0	17.8	-6.3	22.5	28.8	10.1
2015/16	ACTUAL	R LONG-TER												
15	TARGET	RATEGY FO		7.8	19.7	26.9	1300	5.0	16.5	17.6	<i>L</i> .e-	22.3	32.0	12.1
2014/15	ACTUAL	VISION 2030 GOAL: MACROECONOMIC STRATEGY FOR LONG-TERM DEVELOPMENT												
2013/14	TARGET	MACROEC		6.7	16.4	24.7	1270	6.0	16.0	16.9	-6.0	20.1	26.1	6.4
	ACTUAL	2030 GOAL						•						
BASELINE	VALUE	VISION		4.5	10.8	17.7	1,246	5.9	15.5	16.5	-5.5	19.3	24.8	9.9
NE	YEAR		wth	2012	2012	2012	2012	2012	2012	2012	2012	2012	2012	2012
UNIT BA	×		elerating Gro	8	Ratio	Ratio	US\$. At Constant market Prices	%	% Change	% Change	%	8	%	%
	INDICATORS		Maintaining Macro-Economic Stability and Accelerating Growth	Annual Growth Rate of GDP	Gross National Savings to GDP	Investments to GDP	GDP per capita* Calendar year	Overall Inflation Rate Annual Average	Broad Money M ₃	Credit to Private Sector	Overall Balance to GDP (Incl. Grants)	Total Revenue to GDP	Total Expenditure and net lending to GDP	Development expenditure to
MEDIUM-TERM	111		aining Macro-Econor	Accelerated Economic Growth				Maintain Price Stability			Maintain a Sustainable Fiscal Deficit			Increased share of infrastructure
			Maint	1				2.			ë			4

	Economic Survey	Economic Survey		Economic Survey		Economic Survey	Economic Survey	Economic Survey	Economic Survey	Economic Survey	Economic Survey	Economic Survey
BPS	Econd	Econd	BPS	Econo		Econe	Econo	Econe	Econd	Econt	Econ	Econ
TNT	CBK	CBK	CBK	CBK		Ministry of Information, Communicatio n & Technology	Ministry of Transport & Infrastructure	Ministry of Transport & Infrastructure	Ministry of Transport & Infrastructure	Ministry of Energy & Petroleum	Ministry of Energy & Petroleum	Ministry of Energy & Petroleum
44.2	-7.6	6.0	20.0	83				80	5500	5000		200,000
44.3	-7.6	5.8	20.6	8.5	ORMATION			79		4745		200,000
					AL, ITRANSF							
44.4	-8-	53	20.5	6.3	OR NATION			78		3215		200,000
					DATIONS F					-		
43,8	1.9-	4.4	21.7	15.3	CTRANSFORMATION - FOUNDATION Infrastructure, Facilities and Services			77		2215		200,000
					ASPORMATI ructure, Fa							
44.7	6. ů-	4.1	22.5	7.6	VISION 2850 GOAL SOCTO-ECONOMIC TRANSFORMATION - FOUNDATIONS FOR NATIONAL FRANSFORMATION Infrastructure, Facilities and Services			76		1745		200,000
					SOCIO-ECO							
38,5	-8.5	3.9	23.5	5.3	DEN GOAL:			75	2200	1606	63	2,330,96
2012	2012	2012	2012	2012	VISION 2	2012	2012	2012	2012	2012	2012	2012
*	%	Months	Ratio	Ratio	1	Ksh.	KM	*	KM	MM	*	*
Domestic Debt to GDP	Current Account Balance to GDP	Months of Import Cover	External debt to GDP	External Debt Service to Exports		Cost per MB	Standard Gauge Rail Line Constructed	Classified Roads Maintained and Rehabilitated	Additional Classified Roads Constructed.	Additional Power Generating Capacity	Proportion of installed power generation capacity from renewable sources	Households with new electricity Connections
Sustained Levels of Public Sector Debt	Sustained External Balance			115		Improved Telecommunicati Cost per MB ons Infrastructure	Improved Quality of Rail Transport Infrastructure	Improved Road Network		Increased Installed Power Generation		Increased Access to Electricity
ui.	ġ				1 Cal	ž	8,	Ġ		30,		11.

Ministry of Economic Survey	Industrializati on & Enterprise Development		Ministry of Economic Survey Information, Communicatio n & Technoloev					Ministry of
	10.2		100	100	100	100		
	101		100	8	8	8		
	8.6		100	6	83	60		
	7.6		100	8	8	S		
	6.0		100	8	49	40		
	4.5		86	75	77.2	35		
	2012		2012	2012	2012	2012		
	*		%	*	*	%	Il Peace	
	GDP Growth of Manufacturing Sector	nications Services	Households with Access to Radios	Households with access to TVs	Population with Mobile Phones	Population Using the Internet	Jobs, Labour Force Participation and Industrial Peace	
	Expanded Manufacturing Sector	Information and Communications Services	Improved Access to ICT Services Countrywide				abour Force Partic	
	11.	Inform	'n				Jobs, I	

Economic Survey	National industrial Training Authority (NITA) records	Productivity Centre of Kenya (PCK)	Industrial Disputes Register
Ministry of Labour, Social Security & Services		Ministry of Labour, Social Security & Services	Ministry of Labour, Social Security & Services
1,432	1,750	8	m
1,194	1,500	70	m
1,000	1,250	99	m
821	1,000	8	m
723	750	30	m
511	203	50	m
2012	2012	2012	2012
000,	No.	No.	Months
Jobs created	New employers offering attachment	No. of organizations/ enterprises embracing productivity practices	Time taken to settle reported industrial disputes
Stimulated Economy	Increased number of employers offering attachment	Improved productivity culture	Improved Industrial Peace and harmony
14.	15	16.	17.

			Economic Survey	Economic Survey	c Survey	eports	eports	eports
			Economi	Economi	Economic Survey	Annual Reports	Annual Reports	Annual Reports
Mumsury or Industrializati on and Enterprise Development	Ministry of Labour, Social Security & Services		Ministry of East African Community Affairs, Commerce & Tourism	Ministry of Sports Culture and the Arts	Ministry of Sports Culture and the Arts			
7	46		200	4.0	3.06	a	00	20
7	41		172	80 M	2.91	a	9	48
<u>.</u>								
2	36	UE CHAIN	143	3.5	2.7	n	s	47
		P THE VAL						
2	33	VISION 2030 GOAL: MOVE THE ECONOMY UP THE VALUE CHAIN	119	S.	2.25	2	4	45
±		MOVE THE						
2	30	030 GOAL:	86	3.0	1.8	2	m	43
		VISION 2						
1	26		96.0	2.8	, 1	a	2	ŝ
2012	2012	arnings	2012	2012	2012	2012	2012	2012
	No.	Tourism E	B/Ksh	Million	Million	No.	No.	No.
MSE Centres of Excellence established	Additional MSE Worksites Upgraded	ils, Bed-Nights and	Tourism Earnings	Bed Nights	Visitor Arrivals	Additional Historic sites and Monuments Developed	Elements of the intangible cultural heritage documented and safeguarded	Kenyan teams participating in major international sports competitions
products design, development and promotion of technological transfer	Improved work environment for MSE sector	International Visitor Arrivals, Bed-Nights and Tourism Earnings	Increased Tourism Earnings	Increased Domestic tourism	Increased tourist arrivals	Preserved National Heritage and Culture		oved ormance in ts
	18,	Interna	19.	20.	71	22		23 Imp perfe spor

Economic Survey	Economic Survey		Economic Survey	Economic Survey		Education Report	Education Report		Education Report
Ministry of Agriculture, Livestock & Fisheries	Ministry of Agriculture, Livestock &	Fisheries	Ministry of Agriculture, Livestock & Fisheries	Ministry of Agriculture, Livestock & Fisheries		Ministry of Education, Science & Technology	Ministry of Education, Science & Technology		Ministry of Education, Science &
7.2	N	2		6.9		98(T) 98(M) 98(F)	99:1(T) 98.9(M) 99.4(F)		35:1(T)
6.5	N	2		9.6		88.5(T) 89(M) 88(F)	95(T) 94.0(M) 94.9(F)		40:1(T)
6.0	s.	7		62	F KENYA	79(T) 79.5(M) 78.5(F)	90.5(T) 89.0(M) 92.0(F)		42:1(T)
5.0	v	2		5,9	VISION 2030 GOAL: INVEST IN THE PEOPLE OF KENYA	69.5(T) 70(M) 60(F)	86.2(T) 84(M) 88.4(F)		44:1(T)
4.5	4	2		5.7	VISION 2030 GOAL: IN	60(T) 61(M) 59(F)	81.5(T) 79.3(M) 83.7(F)		45:1(T)
3.8	2	0		5.4		53.3(T) 54.3(M) 52.3(F)	76.6(T) 73.6(M) 80(F)		45:1(T)
2012	2012	2012	2012	2012		2012	2012	2012	2012
8	Ñ	No	B/Ksh.	B/Ksh.		*	%	*	Ratio
GDP Growth of Agriculture sector	Agro-processing technologies promoted	Agro-processing technologies developed	Value of livestock and livestock Products Exported ¹	Value of Fish and Fishery Products Exported	tion	NER (Early Childhood)	Primary to Secondary Transition Rates	Secondary to University transition rate	Pupil: Teacher Ratio
Increased Agriculture Production	Value addition in Agriculture		Increased Export of Livestock and Livestock Products	Increased Export of Fish and Fish Products	Access and Equity in Education	Increased access to ECD	Increased Proportion of Primary School Leavers going on to Secondary School	Increased 5 Proportion of 1 Secondary t School Leavers going on to University	Improved P Quality of R Primary Education
24.	25.		26.		Access	27.		29.	30.

¹ Key livestock products include dairy. live animals, meat and meat products

5

Education Report	Education Report	Education Report		SIMH	SIMH	SIMH	SIMH	HMIS	KAIS/ HMIS	KAIS/ HMIS	SIMH
Munisery or Education, Science & Technology	Ministry of Education, Science & Technology	Ministry of Education, Science & Technology	Ministry of	Health	Ministry of Health	Ministry of Health	Ministry of Health	Ministry of Health	Ministry of Health	Ministry of Health	Ministry of Health
primary 1:1 Lower primary 1:1	77.4(T) 79.2(M) 75.8(F)	65713 (F) 97205 (M)		35	150	65	06	4	4.0	5.5	6
primary 1:1 Lower 1:1 1:1	70.0(T) 71.7(M) 68.3(F)	62583 (F) 92576 (M)		40	200	9	88	4.5	4.0	6.0	8
primary 1:1 Lower 1:1 1:1	62.5(T) 64.2(M) 60.8(F)	59603 (F) 88168 (M)		20	300	85	8	5	4.0	6.5	75
opper primary 1:1 brimary 1:1	55.0(T) 56.7(M) 53.3(F)	56765 (F) 83969 (M)		09	350	ß	88	5.0	4.0	6.5	70
opper 1:1 Lower 1:2 1:2	47.5(T) 49.2(M) 45.8(F)	54062 (F) 79971 (M)		65	450	48	85	5.6	4.2	6.9	S
opper primary li1 Lower primary 1:2	42.5(T) 44.5(M) 40.3(F)	80,000		74	488	43	83	5.6	4.2	6:9	60
1	2012	2012		2012	2012	2012	2012	2012	2012	2012	2012
Ratio	%	N		/1000	/100,00 0	%	%	%	%	%	8
Textbook : Pupil ratio	Net enrolment in primary schools in ASAL areas	Number of students enrolled in TVET programmes		U-5 Mortality Rate	Maternal Mortality Rate	Skilled Attendant at Birth	Children under 1 year fully immunized	HIV/AIDS Prevalence Rate	Male Prevalence	Female Prevalence	Patients on ARVs
	Increased access to primary school in ASAL areas	Increased Access and Equity to TVET	Health care	Reduced Under- 5 Mortality	Reduced Maternal Mortality	Increased Proportion of Skilled attendant at Birth	Immunization coverage	Reduced HIV Prevalence			Access to HIV health care services
	31.	32.	Health	33.	34.	35.	36.	37.			39.

SIMH							KFS Surveys		KIPPRA Annual Estimatos	NCPB reports
Ministry of Health		Ministry of Environment, Water & Natural Resources	Ministry of Environment, Water & Natural	Ministry of Environment, Water & Natural Resources	Ministry of Environment, Water & Natural Resources	Ministry of Environment, Water & Natural Resources	Ministry of Environment, Water & Natural Resources	Ministry of Environment, Water & Natural Resources	Ministry of vevolution & Planning	Ministry of Devolution & Planning
S		20	22	6.0	29	00	12.0	1.52	8	1.0
60		89	50	53	27	7.5	10.0	1.52	32	115
10		67	49	ŝ	55	7	0.6	1.52	35	1.5
- 15		59	88	2:0	24	6.5	8.0	1.52	88	1.5
8		62	47	4.6	22	e	7.5	1.52	42	1.5
22		9	45	£4	11	1 10	6:93	152	46	2.5
2012		2012	2012	2012	2012	2012	2012	2012	2005	2012
Ratio		*	8	Cubic Meter	*	*	*	Tonnes of CO2	ж	Million
Malaria Incidence Rate	Sanitation	Urban Households with Access to clean and safe Water	Rural Households with access to clean and safe Water	Water Storage per Capita	Urban Households with Individual or Shared Access to Toilet Facilities	Rural Households with Individual or Shared Access to Toilet Facilities	Proportion of Land Area Covered by Forest.	House Emissions oita	Poverty Levels (Population below Poverty Line)	Households Assessed in need of Food Aid
Reduced Malaria incidence	Environment, Water and Sanitation	Improved Access to clean and safe Water		Increased Water Storage and Harvesting Capacity	Increased Access to Sanitation		Increased Forest	45. Low carbon Green climate resilient Gases development per car promoted Quality of Life and Opportunities	Reduced Poverty (Keduced Hunger
40.	Envire	41.		42.	43.		44.	45. Quality	46.	47.

NCPB reports	Economic Survey	Social protection records	Social protection records	HSNP reports		Census, Pop. Proj, Reports	Economic Survey	Economic Survey		Economic Survey	Economic Survey
Devolution & Planning	Devolution & Planning	Ministry of Devolution & Planning	Ministry of Devolution & Planning	Ministry of Devolution & Planning		NCPD	Ministry of Lands, Housing & Urban Development	Ministry of Lands, Housing & Urban Development		Ministry of Interior & National Government Co-ordination	233,745 Judiciary
8	40	32.7	100	100	1000	2.3	200	7		1:450	233,745
00	38	30.7	85.2	100		2.4	200	R	W	1:450	243,094
00	36	2.61	66.7	100		2.5	200	2	AL GOVERNANCE SYSTEM	1:450	255,561
60	36	12.3	48.1	100		2.6	200	2	VISION 2030 GOAL: TRANSFORMATION OF KENYA'S POLITICAL GOVERNANCE SYSTEM	1:480	271,144
00	35	7.73	17.5	76		2.6	200	00	OAL: TRANSFORMATH	1:500	311,600
60	33	5.88	6.7	69		3.0		2	VISION 2030 G	1:520	633,613
2012	2012	2012	2012	2012		2009	2012	2012		2012	2012
Million	%	*	*	000,		%	000,	So.		Ratio	No.
Grain Reserves (90 Kg Bags) of Maize	Proportion of women recruited in public sector	Eligible Households with OVCs receiving cash transfers	Eligible Households with vulnerable persons Receiving Cash Transfers	Eligible Households receiving regular cash transfers through Hunger Safety Net Programme	and Housing	Population Growth Rate	Housing Units Constructed Annually	Urban Slums with Physical and Social Infrastructure Installed Annually		Police: Population	Pending cases
Enhanced Food Security	Increased Gender Equality	Improved Livelihoods of Households Atking care of Orphans and other Vulnerable	Improved Livelihoods of vulnerable groups	Reduced drought vulnerability and enhanced adaptation to climate change in ASALs	Population. Urbanization and Housing	Reduced Population growth	Increased Access to Housing	Upgraded Slum Areas	「「「「「「」」」」	Guaranteed Security of Men and Women and their Property	Improved access to Justice
48.	49.	20·	51.		Popula	52.	23	54.		55.	56.

OUTCOME INDICATORS

PART II:

NATIONAL REPORTING FRAMEWORK FLAGSHIP PROJECTS MONITORING

KENYA VISION 2030 FLAGSHIP PROJECTS						AGENCY RESPONSIBLE FOR
	2013/2014	2014/2015	2015/2016	2016/2017	2017/2018	REPORTING
Financial Services						
Nairobi International Financial Centre	Legal and Institutional Framework established	Critical mass of potential new business identified and investment committed	NIFC Established and Operationalized	3		Ż
Deepening of Capital Market	Efficient Capital Markets	An efficient and secure trade reporting infrastructure put in place	A vibrant market for Shariah Compliant Products developed	Certified and highly professional markets participants in Kenya	A Diversified capital market products and services	CMA
Architecture of the Financial Services Sector	Strategy for completion and consolidation developed and implemented	Policy Framework for Insurance developed and approved	Stronger Sacco Sector developed	An efficient and secure unified CSD handling all assets classes of securities	New ownership structure of NSE, MOU between CDSC and CBK/CSD put in place	CAK CMA CBK IRA RBA SASRA NT
Supervision of Financial Services	Fully implemented risk based supervision	A consolidated supervision of conglomerates implemented	e	r		CBK
Payments economy	Institutional Framework for electronic payments developed	Sustained and effective coordinated public and private sector to support expansion of e- payments developed				CBK
Financial Capability	Policy, legal and institutional framework developed	A strategy for effective financial consumer protection	x			NT CBK

KENYA VISION 2030 FLAGSHIP PROJECTS			ANNUAL OUTPUT			AGENCY RESPONSIBLE
	2013/2014	2014/2015	2015/2016	2016/2017	2017/2018	REPORTING
Financial Services						
		developed				
Long Term Savings	Percentage of poor	Availability and use of	Credit information	Equity investments		RBA
	among the old- age	micro-finance	system expanded	in SMEs increased		IN
	reaucea	expanaea				SASRA
Government Debt	Broader range of	Broader range of				NT
Market	government debt	intermediaries				CBK
	products developed	developed				
EAC Financial	Larger markets for	Harmonized approach	Low cost more		9	CBA
Services Integration	capital markets	to regulation	timely and secure			CBK
	trading	encouraging cross	payment system			EAC, TOURSIM
	operationalized	border operations	put in place			& TRADE
		established				NT
						bpp

PART II: NATIONAL	REPORTING FRAMEWORK FLAGSHIP MONITORING

		ANNUAL OUTPUT			AGENCY RESPONSIBLE FOR REPORTING
2013/2014	2014/2015	2015/2016	2016/2017	2017/2018	
AGRICULTURE, LIVESTOCK AND FISHERIES					
Rules and regulations to AFI implement Agriculture, lau Fisheries and Food op Authority (AFFA) developed	AFFA Authority launched and operationalised	AFFA Authority operationalised	AFFA Authority operationalised	AFFA Authority operationalised	Ministry of Agriculture, Livestock & Fisheries
Interim Management committee established	*				
Rules and regulations to Kei implement Kenya Re: Agricultural Research (K/ organization (KARO) op developed	Kenya Agricultural Research organization (KARO) launched and operatioralized	Kenya Agricultural Research organization (KARO) operatioralized	Kenya Agricultural Research organization (KARO) operatioralized	Kenya Agricultural Research organization (KARO) operatioralized	
Livestock Bill enacted					
Fisheries Management and Development Bill finalized	Fisheries Management and Development Bill 2013 enacted	Fish Marketing Authority Established and operationalized			

AGRICULTURE, LIVESTOCK AND FISHERIES

KENYA VISION 2030 FLAGSHIP PROJECTS			ANNUAL OUTPUT			AGENCY RESPONSIBLE FOR REPORTING
	2013/2014	2014/2015	2015/2016	2016/2017	2017/2018	
AGRICULTURE, LIVES	AGRICULTURE, LIVESTOCK AND FISHERIES					
			Oceans and Fisheries Secretariat operationalized	Oceans and Fisheries Secretariat equipped;		
			Kenya Fisheries Service established	Kenya Fisheries Service operationalized;		
				Fish Levy Trust Fund established operationalized		

AGENCY RESPONSIBLE FOR REPORTING			Ministry of Agriculture, Livestock & Fisheries	
	2017/2018		Fertilizer manufacturing plant operationaized	70,000MT
	2016/2017		Fertilizer manufacturing plant started Production of NPK products commenced	70,000MT
ANNUAL OUTPUT	2015/2016		Feasibility Study done by Strategic Partner	70,000MT
	2014/2015	S	Feasibility Study done by Strategic Partner	70,000MT of various fertilizer procured in bulk
	2013/2014	ESTOCK AND FISHERIES	A strategic Partner identified on establishment of the fertilizer Plant	90,000MT of various fertilizer procured in bulk
KENYA VISION 2030 FLAGSHIP PROJECTS		AGRICULTURE, LIVESTOCK AND	Fertilizer Cost- Reduction Initiative introduced	

KENYA VISION 2030 FLAGSHIP PROJECTS			ANNUAL OUTPUT			AGENCY RESPONSIBLE FOR REPORTING
	2013/2014	2014/2015	2015/2016	2016/2017	2017/2018	
AGRICULTURE, LIVE	AGRICULTURE, LIVESTOCK AND FISHERIES	2				
1,000,000 acres under Irrigation	384,400 acres under irrigation	482,200 acres	585,500 acres	749,900 acres	1,000,000 acres	Ministry of Agriculture, Livestock & Fisheries
Four (4) Livestock Disease-Free Zones established (The first DFZ at the Coast covering the counties of Kwale, Mombasa, Kilifi, Tana River, lamu, and Taita Taveta. The other three zones to be established at Laikipia – Isiolo complex and Uasin	Prevalence of priority trade sensitive disease determined Awareness and ownership creation amongst stakeholders undertaken Development of zonal boundary and boundary and	Prevalence of priority trade sensitive disease determined Development of zonal boundary and infrastructure designs inititated identified zonal offices, and laboratories rehabilitated	Prevalence of priority trade sensitive disease determined Development of zonal boundary and infrastructure designs inititated identified zonal offices, and	Prevalence of priority trade sensitive disease determined Development of zonal boundary and infrastructure designs inititated identified zonal offices, and	Prevalence of priority trade sensitive disease determined Improvement of facilities for slaughtering animals processing of milk, value addition of hides and skins and their quality assurance	Ministry of Agriculture, Livestock & Fisheries

.

AGENCY RESPONSIBLE FOR REPORTING			
	2017/2018		through PPP initiated
	2016/2017		laboratories rehabilitated
ANNUAL OUTPUT	2015/2016		laboratories rehabilitated
	2014/2015		Zonal livestock identification and traceability initiated PPP ownership for zonal programs initiated
	2013/2014	TOCK AND FISHERIES	inititated identified zonal offices, and laboratories rehabilitated Collaboration and road maps in development of disease free areas initiated
KENYA VISION 2030 FLAGSHIP PROJECTS		AGRICULTURE. LIVESTOCK AND	Gishu and Garissa Counties) Counties) 404,800 Ha of land in Arid and Semi-Arid Land under irrigation

KENYA VISION 2030 FLAGSHIP PROJECTS			ANNUAL OUTPUT			AGENCY RESPONSIBLE FOR REPORTING
	2013/2014	2014/2015	2015/2016	2016/2017	2017/2018	
AGRICULTURE, LIVES	AGRICULTURE, LIVESTOCK AND FISHERIES					
Coconut industry revitalized						
ASAL Development Projects Completed		Small-scale irrigation to benefit 50 farmers in Turkana District implemented	Small-scale irrigation to benefit 200 farmers in Turkana District implemented	Small-scale irrigation to benefit 500 farmers in ASAL districts implemented	Small-scale irrigation to benefit 500 farmers in ASAL districts implemented	Ministry of Agriculture, Livestock & Fisheries

KENYA VISION 2030 FLAGSHIP PROJECTS			ANNUAL OUTPUT			AGENCY RESPONSIBLE FOR REPORTING
	2013/2014	2014/2015	2015/2016	2016/2017	2017/2018	
TRANSPORT						
Mombasa Port Dredged and Deepened		Resources mobilized (Ksh/7 Billion)	Contract Awarded	Civil works started	Port channel dredged to 16 meters	Ministry of Transport and Infrastructure in consultation with Kenya Ports Authority
JKIA Expansion - Construction of Greenfield Terminal	Detailed Design Completed Construction Commenced	40% of Construction completed	60% of Construction completed	Construction works completed		Ministry of Transport and Infrastructure in consultation with Kenya Ports Authority
Construction of Second Runway	Detailed Design Completed Mobilization of funds initiated	Tendering and contract award Contract Mobilization	40% of Construction completed	60% of Construction completed	Construction works completed	
Kisumu Airport Expansion	Runway strengthening and widening (stage 2 of phase 2) initiated	Runway strengthening and widening (stage 2 of phase 2) on-going	Runway strengthening and widening (stage 2 phase 2) on-going	Completion of works	3	Ministry of Transport and Infrastructure in consultation with Kenya Airport

KENYA VISION 2030 FLAGSHIP PROJECTS			ANNUAL OUTPUT			AGENCY RESPONSIBLE FOR REPORTING
	2013/2014	2014/2015	2015/2016	2016/2017	2017/2018	
TRANSPORT			completed			KRC
Development of new Transport Corridor from		Signing of MOU with the	Detailed engineering	Identification of an EPC contractor by	Identification of an EPC contractor by	Ministry of Transport and
Lamu to Ethiopia and S. Sudan (LAPSSET Project)		Government of South Sudan. Procurement of a consultant for preliminary and detailed designs	design	GOK	GOK	Infrastructure in consultation with KRC
Mombasa Commuter Rail constructed		Detailed engineering design	Identification of an EPC contractor by GOK	40% construction of 418km line. Construction of 3 station	Additional 40% construction of 418Km line. Construction of 3 station	Ministry of Transport and Infrastructure in consultation with KRC
Kisumu Commuter Rail constructed		Detailed engineering design	Identification of an EPC contractor by GOK	30% construction of 297Km line. Construction of 3 station	Additional 40% construction of 297km line. Construction of 3 station	Ministry of Transport and Infrastructure in consultation with KRC

KENYA VISION 2030 FLAGSHIP PROJECTS			ANNUAL OUTPUT			AGENCY RESPONSIBLE FOR REPORTING
	2013/2014	2014/2015	2015/2016	2016/2017	2017/2018	
TRANSPORT						-
Nairobi Commuter Rail- JKIA Line constructed		75% construction of 28Km line of Nairobi-JKIA line	100% construction of 28Km line of Nairobi-JKIA line			Ministry of Transport and Infrastructure in consultation with kRC
Nairobi Commuter Rail (Construction of Railway stations)		Maintenance of the railway lines	Construction of additional 6 stations	Construction of additional 6 stations	Construction of additional 8 stations	Ministry of Transport and Infrastructure in consultation with KRC
Rolling Stock Programme and Modern Maintenance Deport (for SGR and Commuter services in Nairobi)		Procurement of 3 DMU's	Procurement of 2 DMU's	Modern Maintenance depot at Embakasi supply Rolling stock under SGR, Locomotives, Wagons, Coaches, Rescue Train and Inspection Train		Ministry of Transport and Infrastructure in consultation with KRC
Nairobi Metropolitan Bus Transit System Constructed		Feasibility study Completed	Detailed Engineering design Completed			iviinistry of Transport and Infrastructure

KENYA VISION 2030 FLAGSHIP PROJECTS			ANNUAL OUTPUT			AGENCY RESPONSIBLE FOR REPORTING
	2013/2014	2014/2015	2015/2016	2016/2017	2017/2018	
TRANSPORT						
Light rail for Nairobi and Suburbs Constructed		Feasibility Study Commenced	Detailed Engineering design Completed	r		Ministry of Transport and Infrastructure
New Transport Corridors Developed a) Southern Sudan and Ethiopia Transport		Feasibility Study Commence	Mombasa port dredged	9		Ministry of Transport and Infrastructure
 b) 1500 km 1M b) 1500 km 1M standard gauge railway line developed 	Feasibility Study finalized	40 percent Standard Gauge Rail constructed	Additional 40 percent Standard Gauge Rail constructed	Additional 40 percent Standard Gauge Rail constructed		Ministry of Transport and Infrastructure in consultation with KRC
Duty-Free Port at Ndogo Kundu Developed		Feasibility study completed	EOI for PPPs to implement advertised		1	Ministry of Transport and Infrastructure
Second Container Terminal Completed		Contract awarded	Civil works started	Civil works continued	Civil works continued to 2015	Ministry of Transport and

		ANNUAL OUTPUT			AGENCY RESPONSIBLE FOR REPORTING
2013/20	/2014 2014/2015	2015/2016	2016/2017	2017/2018	
					Infrastructure in
					consultation with
					KPA

KENYA VISION 2030 FLAGSHIP PROJECTS			ANNUAL	ANNUAL OUTPUT		AGENCY RESPONSIBLE
	2013/2014	2014/2015	2015/2016	2016/2017	2017/2018	FOR REPORTING
MANUFACTURING						
Three (3) Special Economic Zones (SEZ) Developed in Mombasa, Lamu and Kisumu	Feasibility Studies undertaken Suitable land acquired Detailed Master Plans prepared	Front-end engineering drawings prepared Marketing Strategy & Investment Promotion Strategy prepared	FDI US\$ 1 billion mobilized 280,000 new jobs in manufacturing created	FDI US\$ 1 billion Mobilized 320,000 new jobs in manufacturing created	FDI US\$ 1 billion mobilized 500,000 new jobs in manufacturing created	Ministry of Industrialization and Enterprise Development
	EIAs undertaken	Mombasa FTZ Basic Infrastructure prepared				
Forty Seven (47) SME Parks Developed	Suitable land acquired Master Plans prepared Architectural Designs prepared EIA Report	Stakeholders Workshop held SME Parks Management Legal Framework	Basic Infrastructure prepared Work sites fenced			Ministry of Industrialization and Enterprise Development
		prepared	Manufacturing facilities installed			
Leather and Beef Industries in constructed in Garissa & Kajiado;	Feasibility Study undertaken	Enabling Policy prepared	80,000 new jobs created	80,000 new jobs created	80,000 new jobs created	Ministry of Industrialization and Enterprise Development
Food Processing Industry constructed	Feasibility Study undertaken		80,000 new jobs created	150,000 new jobs created	200,000 new jobs created	Ministry of Industrialization and Enterprise Development
Textile & Clothing industry constructed	Feasibility Study undertaken	Enabling Policy prepared	225,000 new jobs created	225,000 new jobs created	225,000 new jobs created	Ministry of Industrialization and Enterprise Development
One Village One Product implemented	National & County Exhibitions	Directory of OVOP Enterprises prepared	OVOP Implemented in 22 counties	OVOP implemented in 25 counties		Ministry of Industrialization

INDUSTRALIZATION

KENYA VISION 2030 FLAGSHIP PROJECTS			ANNUAL	ANNUAL OUTPUT		AGENCY RESPONSIBLE FOR REPORTING
	2013/2014	2014/2015	2015/2016	2016/2017	2017/2018	
in 47 Counties		OVOP Newsletter , Documentary & Website				and Enterprise Development

KENYA VISION 2030 FLAGSHIP PROJECTS			ANNUAL OUTPUT			AGENCY RESPONSIBLE
	2013/2014	2014/2015	2015/2016	2016/2017	2017/2018	
LABOUR AND EMPLOYMENT	AENT			-		
Promotion of internship and industrial attachment	1 new industrial attachment office established 700 new employers offering attachment 12,000 trainees on attachment	1 new industrial attachment office established 1,000 new employers offering attachment 15,000 trainees on attachment	 1 new industrial attachment office established 1,250 new employers offering attachment 18,000 trainees on attachment 	1 new industrial attachment office established 1,500 new employers offering attachment 20,000 trainees on attachment	 new industrial attachment office established 750 new employers offering attachment 20,000 trainees on attachment 	Ministry of Labour, Social Security & Services
National skills audit undertaken		A Concept Paper on the National Skills Audit developed	Skills Audit undertaken	Skilis Audit report prepared	National Skills Audit report implemented	Ministry of Labour, Social Security & Services
Labour Export Policy developed and implemented			Policy developed and implemented	Policy implemented	Policy implemented	Ministry of Labour, Social Security & Services

KENYA VISION 2030 FI AGSHID DRAIFCTS			ANNUAL OUTPUT			AGENCY RESPONSIBLE
	2013/2014	2014/2015	2015/2016	2016/2017	2017/2018	FOR REPORTING
LABOUR AND EMPLOYMENT	AENT	-				
National Labour Market Information System developed	A concept paper on the LMIS and the LMIS System's requirements developed	Labour Market Information System Systems operationalized	Labour Market Information Systems operationalized	Labour Market Information Systems operationalized	Labour Market Information Systems operationalized	Ministry of Labour, Social Security & Services
17 new public employment offices established	Construction of Kasarani Employment office completed	2 Public Employment Offices established	2 Public Employment Offices established	2 Public Employment Offices established	3 Public Employment Offices established	Ministry of Labour, Social Security & Services
10 Child Labour Free Zones established and operationalized in Counties	2 counties with Child Labour Free Zones	2 counties with Child Labour Free Zones	2 counties with Child Labour Free Zones	2 counties with Child Labour Free Zones	2 counties with Child Labour Free Zones	Ministry of Labour, Social Security & Services
National Youth Employment policy developed						Ministry of Labour, Social Security & Services

KENYA VISION 2030 FLAGSHIP PROJECTS			ANNUAL OUTPUT			AGENCY RESPONSIBLE
	2013/2014	2014/2015	2015/2016	2016/2017	2017/2018	
LABOUR AND EMPLOYMENT	ENT					
47 Youth Development Centres of Excellence established						Ministry of Labour, Social Security & Services
Biashara Kenya established						Ministry of Labour, Social Security & Services
One thousand (1,000) Ward Institutes of Technology established						Ministry of Labour, Social Security & Services

KENYA VISION 2030 FLAGSHIP PROJECTS			ANNUAL OUTPUT			AGENCY RESPONSIBLE
	2013/2014	2014/2015	5015/2016	2016/2017	2017/2018	
LABOUR AND EMPLOYMENT	IENT					
Conciliation and Labour Relatio Mediation Commission Act, 2007 and established Labour Institut Act, 2007 revis Act, 2007 revis developed	Labour Relations Act, 2007 and Labour Institutions Act, 2007 reviewed Draft Bill developed	Conciliation, Mediation and Arbitration Commission Bill enacted	Conciliation, Mediation and Arbitration Commission established	Conciliation, Mediation and Arbitration Commission Operational	Conciliation, Mediation and Arbitration Commission Operational	Ministry of Labour, Social Security & Services
National Insurance Pension Scheme established	National Social Security Fund Act No. 45 of 2013 implemented	National Insurance Pension Scheme operationalized	Awareness created on National Insurance Pension Scheme schemes	Members' contributions invested in productive ventures	Members' benefits processed	Ministry of Labour, Social Security & Services

KENYA VISION 2030 FLAGSHIP			ANNUAL OUTPUT			AGENCY RESPONSIBLE FOR REPORTING
PROJECTS	2013/2014	2014/2015	2015/2016	2016/2017	2017/2018	
ICT AND BPO						
Konza Technology City established	Local physical development plan approved, Drilling of boreholes, connecting to power, geotechnical survey for phase I undertaken undertaken	Infrastructure development (on- site) for Phase 1 (2013-2017): -Roads -Water/Sewage -Electricity -Communication ducts Undertaken Undertaken Development of business development strategy: -guidelines for infrastructure development evelopment evelopment business development business development strategy: -guidelines for busines for busines for busines for busines for busines for busines for here in an an ad Public Relations -Attracting Anchor tenants	Infrastructure development (on- site) for Phase 1 (2013-2017): -Roads -Water/Sewage -Electricity -Communication Marketing, Branding and Public Relations and Public Relations Construction of sales pavilion completed	Infrastructure development (on- site) for Phase 1 (2013-2017): -Expansion of on roads -Landscaping Construction of Phase 1A Parks completed	Infrastructure development (on- site) for Phase 1 (2013-2017): -Expansion of on roads -Landscaping	Ministry of Information Communications and Technology
		15,000 BPO jobs created	17,000 BPO jobs created	18,000 BPO jobs created	20,000 BPO jobs created	

ICT

KENYA VISION 2030 FLAGSHIP PROJECTS			ANNUAL OUTPUT			AGENCY RESPONSIBLE FOR REPORTING
	2013/2014	2014/2015	2015/2016	2016/2017	2017/2018	
A Four Tier Data Center developed	Bids for Modular Data Center opened and evaluated	Contracts for awards prepared and finalized Government Data Center launched and operationalized	Government Data Center operationalized	Government Data Center operationalized	Government Data Center operationalized	Ministry of Information Communications and Technology
National ICT Infrastructure upgraded	Complete design and implementing plan for NOFBI phase II	10 public learning and governmental institutions connected with broadband	20 public learning and governmental institutions connected with broadband cumulating to 30	30 public learning and governmental institutions connected with broadband- cumulative figure of 60	8 government departments digitized	Ministry of Information Communications and Technology
		10 counties Headquarters connected to NOFBI	14 counties Headquarters connected to NOFBI cumulating to 24	13 counties connected to NOFBI- for a cumulative	10 counties connected to NOFBI- for a cumulative number of 47	
Forty Seven ICT Incubation Hubs developed	County consultative meeting on partnership and identification of learning institutions	10 Incubation hubs at county level establised	15 Incubation hubs established	15 Incubation hubs established	10 incubation hubs established	Ministry or Information Communications and Technology

ICT

ICT

AGENCY RESPONSIBLE FOR REPORTING			Ministry of Information Communications and Technology
	2017/2018		Third citizen facing solution in either (utilities, health, education, financial inclusion or human mobility) developed
	2016/2017		ICT innovations applications in (utilities, health, education, financial inclusion or human mobility) developed
ANNUAL OUTPUT	2015/2016		5 ICT innovations applications on citizen facing solution in either (utilities, health, education, financial inclusion or human mobility) developed
	2014/2015	1	3 innovative ICT applications in Health, education and utilities developed
	2013/2014	undertaken	IBM Laboratory launched and operationalized
KENYA VISION 2030 FLAGSHIP PROJECTS			IBM Research Laboratory developed

KENYA VISION 2030 FLAGSHIP PROJECTS			ANNUAL OUTPUT			AGENCY RESPONSIBLE FOR REPORTING
	2013/2014	2014/2015	2015/2016	2016/2017	2017/2018	
ROADS						
NORTHERN CORRIDOR TRANSPORT IMPROVEMENT PROJECT (NCTIP)	ANSPORT IMPROVEN	AENT PROJECT (NCTIP)				
Mau Summit-Kericho (58km)	10 lane Kms Rehabilitated	40 lane Kms Rehabilitated	15 lane Kms Rehabilitated			Ministry of Transport and Infrastructure
Kericho- Nyamasaria(76km)	10 lane Kms Rehabilitated	41 lane Kms Rehabilitated	1	1		Ministry of Transport and Infrastructure
Nyamasaria-Kisian (26 Km)	10 lane Kms Rehabilitated	35 lane Kms Rehabilitated		1. A. 17.		
Kisumu Bypass (24Km)	Designs studies on-going	Designs studies completed	Procurement and award of contract	30 lane km constructed	18 lane km constructed	Ministry of Transport and Infrastructure
Timboroa- Eldoret(73Km)	20 lane Kms Rehabilitated	67 lane Kms Rehabilitated	29 lane Kms Rehabilitated		,	
Eldoret-Webuye (60 km)	4 lane Kms Rehabilitated	38 lane Kms Rehabilitated				

KENYA VISION 2030 FLAGSHIP PROJECTS			ANNUAL OUTPUT			AGENCY RESPONSIBLE FOR REPORTING
	2013/2014	2014/2015	2015/2016	2016/2017	2017/2018	
ROADS						
Webuye– Malaba(62 km)	4 lane Kms Rehabilitated	16 lane Kms Rehabilitated				Ministry of Transport and Infrastructure
Interchanges at Nyahururu and Njoro junctions in Nakuru, and the Junction of the NakuruEldoret (A104) with Mau Summit- Kerichoroad(B1) at Mau Summit will be constructed.	Design& feasibility studies	Design& feasibility studies	Procurement process initiated & Contract awarded	Civil works started	Construction	Ministry of Transport and Infrastructure
LAPSSET						
Marsabit-Turbi (A2)	20 lane Kms	79 lane Kms constructed	99 lane Kms constructed	20 lane Kms constructed	Commissioned road	Ministry of Transport and Infrastructure

KENYA VISION 2030 FLAGSHIP PROJECTS			ANNUAL OUTPUT			AGENCY RESPONSIBLE FOR REPORTING
	2013/2014	2014/2015	2015/2016	2016/2017	2017/2018	
ROADS						
Merille River – Marsabit(A2)	3 lane Kms	48 lane Kms constructed	73 lane Kms constructed	121 lane Kms constructed	85 lane Kms constructed	Ministry of Transport and Infrastructure
Turbi – Moyale (A2)	3 lane Kms	48 lane Kms constructed	72 lane Kms constructed	120 lane Kms constructed	84 lane Kms constructed	Ministry of Transport and Infrastructure
Lamu – Garissa (263 km)	Consultancy services contract for design studies	Contract for Design studies awarded	Design studies	Design studies completed	Procurement of contractor and civil works started	Ministry of Transport and Infrastructure
Garissa – Isiolo (305 km)	Consultancy services contract for design studies	Contract for Design studies awarded	Design studies	Design studies completed	Procurement of contractor and civil works started	Ministry of Transport and Infrastructure
lsiolo – Nginyang (212 km)	Consultancy services contract for design studies	Contract for Design studies awarded	Design studies	Design studies completed	Procurement of contractor and civil works started	Ministry of Transport and Infrastructure
Nginyang – Lokori – Lokichar (200 km)	Contract for design studies awarded	Design studies completed	Procurement of contractor	20 lane Kms constructed	30 lane Kms constructed	Ministry of Transport and Infrastructure

KENYA VISION 2030 FLAGSHIP PROJECTS			ANNUAL OUTPUT			AGENCY RESPONSIBLE FOR REPORTING
	2013/2014	2014/2015	2015/2016	2016/2017	2017/2018	
ROADS						
Roads within the resort cities along the LAPSSET corridor(450km)		Await construction of the corridor			Completed designs for all resort cities	Ministry of Transport and Infrastructure
SOUTH SUDAN LINK ROAD	AD					
Lesseru – Lodwar – Lokichoggio – Nandapar (Sudan Link Road A1): (600 km)	Design studies initiated	Final detailed engineering designs completed	Procurement & Contracts awarded and 40 lane Kms constructed	60 lane Kms constructed	60 lane Kms constructed	Ministry of Transport and Infrastructure
TRADE FACILITATION						
Construction of the One Stop Border: One Stop Border Post at Taveta Border Crossing	Complete construction	100 % completed	Commissioning of OSBP			Ministry of Transport and Infrastructure
One Stop Border Post at Malaba Border Crossing	Complete construction	100 % completed	Commissioning of OSBP	,		Ministry of Transport and Infrastructure

PART II: NATIONAL	REPORTING FRAMEWORK FLAGSHIP MONITORING

KENYA VISION 2030 FLAGSHIP PROJECTS			ANNUAL OUTPUT			AGENCY RESPONSIBLE FOR
	2013/2014	2014/2015	2015/2016	2016/2017	2017/2018	REPORTING
ROADS						
One Stop Border Post at Busia Border Crossing		80 % Completed	100 % complete	Commissioning of OSBP	1	Ministry of Transport and
One Stop Border Post at LungaLunga Border Crossing	Complete construction	100 % completed	Commissioning of OSBP			Ministry of Transport and
One Stop Border Post at Isebania Border Crossing	Complete construction	100 % completed	Commissioning of OSBP		1	Infrastructure Ministry of Transport and
One Stop Border Post at Namanga Border Crossing		40% Completed	100% Complete	Commissioning of OSBP	L	Infrastructure Ministry of Transport and Infrastructure
KTSSP						
Dualling of Athi River – Machakos Turn off A109 (24km)	Design studies	Design studies completed	Tendering process and award of contract	15 lane Kms constructed	25 lane Kms constructed	Ministry of Transport and

KENYA VISION 2030 FLAGSHIP PROJECTS			ANNUAL OUTPUT			AGENCY RESPONSIBLE FOR REPORTING
	2013/2014	2014/2015	2015/2016	2016/2017	2017/2018	
ROADS						Infrastructure
Kisumu –Kakamega- Webuye-Kitale A1 (145Km)	25 lane Kms	24 lane Kms Constructed	48 lane Kms Constructed	42 lane Kms Constructed	Commissioned road	Ministry of Transport and Infrastructure
Rehabilitation of Bachuma Gate-Maji yaChumvi A109(53 Km)	Design studies	Contract awarded	Civil works started	10 lane Kms constructed	20 lane Kms constructed	Ministry of Transport and Infrastructure
DECOGESTION OF CITIES URBAN AREAS AND MUNICIPALITIES	URBAN AREAS AND M	UNICIPALITIES				
Mombasa Southern Bypass (DongoKundu bypass)	Design studies	Design studies completed	Procurement & award of contract	Civil works started	10 lane Kms constructed	Ministry of Transport and Infrastructure
Interchange at City Cabanas (5 Kms)	2 Kms constructed	2 Kms constructed	1 Km constructed	4		Ministry of Transport and Infrastructure
Meru Bypass (20 Kms)	Tendering process and award of contract	Relocation of services and Resettlement of Persons Affected by	Civil works started	2 Kms constructed	5 Kms constructed	Ministry of Transport and

KENYA VISION 2030 FLAGSHIP PROJECTS			ANNUAL OUTPUT	F		AGENCY RESPONSIBLE FOR
	2013/2014	2014/2015	2015/2016	2016/2017	2017/2018	VELOVING
ROADS						
		Project				Infrastructure
Greater Eastern Bypass (79 Kms)	Final designs done	Funding sought and Relocation of services and Resettlement of Persons Affected by Project	Contract awarded	Civil works started	5 Kms constructed	Ministry of Transport and Infrastructure
NAIROBI MISSING LINKS AND OTHER ROADS	AND OTHER ROADS					
Construction of Nairobi Eastern Missing Links (13.6 Kms) and NMT 16 – 18 (11.7 Kms)	Tender Awarded	2 Kms constructed	3 Kms constructed	4 Kms constructed	4.6 Kms constructed	Ministry of Transport and Infrastructure
Dualling of Upper Hill Roads Phase I (5.5 Kms)	1 Km constructed	2 Kms constructed	2 Kms constructed	x		Ministry of Transport and
Rehabilitation and Upgrading of Eastleigh Roads (Juja Road,	Design Studies ongoing	Funding sought and Relocation of services and Resettlement of Persons Affected by	Award of Contract	2 Kms constructed	3 Kms constructed	Ministry of Transport and Infrastructure

KENYA VISION 2030 FLAGSHIP PROJECTS			ANNUAL OUTPUT			AGENCY RESPONSIBLE FOR REPORTING
	2013/2014	2014/2015	2015/2016	2016/2017	2017/2018	
ROADS						
General		Project				
WarungiRoad, Hombe						
Road, 1st Avenue, 2nd						
Avenue, 2nd Street, 3rd						
street, 7th street, 15th						
street, Korongo Road &		•				
wood street) (16.42						
Kms)						
Missing Links M11 – M14 (9 Kms)	Design studies completed	Sourcing funds	Tendering process and award of contract	2 Kms constructed of road and NMT	3 Kms constructed of road and NMT	Ministry of Transport and Infrastructure
Western Ring Roads (Missing Links3, 6 and 7) (8.36 KMs)	8.36 KMs Done and commissioned		×		6	Ministry of Transport and Infrastructure
Westlands – Athi River – Machakos road	Design studies	Design studies completed	Tendering process and award of	15 lane Kms constructed	50 lane Kms constructed	Ministry of Transport and

KENYA VISION 2030 FLAGSHIP PROJECTS			ANNUAL OUTPUT			AGENCY RESPONSIBLE FOR REPORTING
	2013/2014	2014/2015	2015/2016	2016/2017	2017/2018	
ROADS						
(A104)JKIA – Likoni Road			contract			Infrastructure

		ANNUAL OUTPUT			AGENCY RESPONSIBLE FOR
2013/2014	2014/2015	2015/2016	2016/2017	2017/2018	VELOVIIMO
				*)	
		700 MW installed	175MW installed	-	Ministry of
					Petroleum
			175 MW installed		Ministry of
					Energy
			24		Petroleum
			8		
		18 MW installed			Ministry of
					Energy
					Petroleum
30 MW installed		G			Ministry of
					Energy
67km/132Kv					Ministry of
Kilimambogo					Energy
Thika–Githambo Line constructed					Petroleum
482km/400kv line					
constructed					MINISTRY OF
					Detroleum

¹ Flagship and Priority Projects

KENVA VISION 2030 FLAGSHIP PROJECTS		•	ANNUAL OUTPUT			AGENCY RESPONSIBLE FOR REPORTING
	2013/2014	2014/2015	2015/2016	2016/2017	2017/2018	
¹ ENERGY						
expansion of sub- stations at Rabai						
and Embakasi 2014 328km/220kV	328 km/220kV line					Ministry of
Rabai-Malindi-	constructed					Energy
Garsen-Lamu						Petroleum
transmission line						
with sub-stations at						
Malindi, Garsen and						
2014-1-1-1-1-1-1-1-1-1-1-1-1-1-1-1-1-1-1-						Adminiation of
ZJKm/ ZZUKV UIKATIA	auii vyuzz/mycz					INIINISTLY OT
/mycz and z5km/	constructed					Energy
220kV Olkaria IV-						Petroleum
lines 2014						
354km/132kV	354 km/132kv line					Ministry of
Kenya Electricity	constructed					Energy
Expansion						Petroleum
Programme (KEEP):						
Eldoret-Kitale						
(61Km), Kisii–						
Awendo (44Km) and						
Kindaruma-						
Mwingi-Garissa						
(226Km)						
transmission lines						

KENYA VISION 2030 FLAGSHIP PROJECTS			ANNUAL OUTPUT			AGENCY RESPONSIBLE FOR
	2013/2014	2014/2015	2015/2016	2016/2017	2017/2018	REPORTING
¹ ENERGY						
and associated new						
sub-stations at						
Kitale, Awendo,						
Mwingi, Garissa and						
extensions at						
Eldoret, Kisii and						
VIIIUdi uriid 2014						
100km/400kV		100km/400kv				Ministry of
Nairobi Ring:		constructed				Fineravi
Suswa-Isinya						Patrolaum
double circuit						
transmission line		*				
and 40km/220kV						
Suswa-Ngong line						
And sub-stations at						
Isinya, Athi River,						
Ngong and Koma						
Rock and extension						
of Dandora sub-						
station with an						
underground cable						
connecting Koma						
Rock to Dandora						
sub-station 2014						
15km/132kV line	20 km/132kv line					Ministry of
Menengai T-off-	constructed					Energy
Soilo line and						Dotroloum

KENYA VISION 2030 FLAGSHIP PROJECTS			ANNUAL OUTPUT			AGENCY RESPONSIBLE FOR BEPORTING
	2013/2014	2014/2015	2015/2016	2016/2017	2017/2018	KEYOKIING
switching station at Menengai and extension of Soilo 2014						
96km/132kV Meru– Isiolo–Nanyuki transmission line 2014		96km /132kv line constructed				Ministry of Energy Petroleum
50km/400kV double circuit Dongo Kundu–Mariakani line and new substation Dongo Kundu and extensions at Mariakani 2015			50km/400kv line constructed			Ministry of Energy Petroleum
430km/400kV Loiyangalani–Suswa transmission line 2016	27 - m 4		430 km/400kv line constructed			Ministry of Energy Petroleum
431km/132kV Nanyuki-Nyahururu (79km); Lessos- Kabarnet (65 Km); Olkaria-Narok (68 Km); Mwingi-Kitui-		431 km/132kv line constructed				Ministry of Energy Petroleum

PART II: NATIONAL REPORTING FRAMEWORK FLAGSHIP MONITORING

AGENCY RESPONSIBLE FOR	REPORTING		Petroleum			Ministry of	Energy		Ministry of	Energy	Petroleum	Ministry of	Energy	Petroleum	Minictor of	Energy	Petroleum			
	2017/2018																			
	2016/2017											75km /400kV	double circuit line	constructed	620 km/400kV	double circuit line	constructed			
ANNUAL OUTPUT	2015/2016					300km /400kv lin	רמוזאו מרובמ		170km/400 kV	constructed		F.								
	2014/2015								1											
	2013/2014																			
KENYA VISION 2030 FLAGSHIP PROJECTS		ERGY	iado-Namanga gle circuit line	d 4 substations chakos, Konza, iado and	manga 2015	Jkm/400kV aria-Lessos &	JkV Lessos-	umu double uit 2016	km/400 kV	ible circuit Silali- Dengai-Rongai	2016	km /400kV	ble circuit a–Nairobi Fact	2016	km/400kV	ble circuit	line with new	tation at Lamu,	i and Nairobi	0107

KENYA VISION 2030 FLAGSHIP PROJECTS			ANNUAL OUTPUT			AGENCY RESPONSIBLE FOR REPORTING
	2013/2014	2014/2015	2015/2016	2016/2017	2017/2018	
FNERGV						
100km/132kv single			100km/132kv			Ministry of
circuit line			single circuit line			Energy
Sondu-Homa Bay-			constructed			Petroleum
Ndhiwa-Awendo			5.1			
line with new at						
Homa Bay and						
extensions at						
Awendo and Sondu						
Substations 2016						
338km/132kV lines:		,	338km/132kV lines			Ministry of
Meru-Maua (50km);			constructed			Energy
Chogoria-Ishiara (30						Petroleum
km); Galu -Lunga						
Lunga (60km),						
Nyahururu- Maralal						
(148km) and						
Awendo-Migori-						
Isabenia (50km)						
2017		1				
275km/132kV			442 km/132kV			Ministry of
Sultan Hamud-			lines constructed			Energy
Loitokitok-Konza-						Petroleum
Machakos-Kajiado-						
Namanga						
transmission line						

KENYA VISION 2030 FLAGSHIP PROJECTS			ANNUAL OUTPUT			AGENCY RESPONSIBLE FOR REPORTING
	2013/2014	2014/2015	2015/2016	2016/2017	2017/2018	
¹ ENERGY						
286km/132kV lines: Narok-Bomet (88km); Sondu-Kisii (45km); Kisumu- Rang'ala (63km) and Nyahururu- Kabarnet (90km) 2017						Ministry of Energy Petroleum
20km/400kV lines: Menengai-Rongai 2016			56 km/400kV lines constructed	ŀ		Ministry of Energy Petroleum
Electricity connections to new customers	200,000 new customers connected	Ministry of Energy Petroleum				
Solar Energy Development	500 MW installed	Ministry of Energy Petroleum				
Construction of Geo-chemical and Petro-physical laboratory	20% complete	20% complete	20% complete	20% complete	Geo-chemical and Petro-physical laboratory fully constructed and operationalized	Ministry of Energy Petroleum
Construction of a National Petroleum Data Centre	20% complete	20% complete	20% complete	20% complete	National Petroleum Data Centre constructed and operationalized	Ministry of Energy Petroleum

KENYA VISION 2030 FLAGSHIP PROJECTS			ANNUAL OUTPUT			AGENCY RESPONSIBLE FOR
	2013/2014	2014/2015	2015/2016	2016/2017	2017/2018	KEPOKIING
¹ ENERGY						
Establishment of Petroleum and	20% complete	20% complete	20% complete	20% complete	Petroleum and Natural Gas Drilling	Ministry of Energy
Services Unit					Services Unit established and operationalized	Petroleum
Creation of new	3 new petroleum	Ministry of				
petroleum exploration blocks	exploration blocks created	exploration blocks created	exploration blocks created	exploration blocks created	exploration blocks created	Energy
Construction of New	90% complete	Ministry of				
Mombasa – Nairobi New Oil Pipeline		,				Energy
Development of	1	-	6	6	6	Ministry of
Mombasa			1	1	4	Energy
Petroleum Trading Hub						Petroleum
Construction of a	20% complete	20% complete	20% complete	20% complete	Parallel Sinendet-	Ministry of
parallel Sinendet-					Kisumu Oil Pipeline	Energy
Kisumu Oil Pipeline					constructed and operationalized	Petroleum
Construction of Eldoret–Kampa!a Oil	20% complete	20% complete	20% complete	20% complete	Eldoret-Kampala Oil	Ministry of
Pipeline					constructed and	Petroleum
Installation of a	20% complete	Ministry of				
third pumping set at 8 pumping stations						Energy Petroleum

KENYA VISION 2030 FLAGSHIP PROJECTS			ANNUAL OUTPUT			AGENCY RESPONSIBLE FOR
	2013/2014	2014/2015	2015/2016	2016/2017	2017/2018	REPORTING
¹ ENERGY						
along Mombasa- Nairobi Oil pipeline						-
Oil Exploration and exploitation.	2	2	2	2		Ministry of Energy
Construction of LPG Storage, Bottling and Distribution Facilities	200 LPG Storage, Bottling and Distribution Facilities constructed	300 LPG Storage, Bottling and Distribution Facilities	200 LPG Storage, Bottling and Distribution Facilities	150 LPG Storage, Bottling and Distribution Facilities		Ministry of Energy Petroleum
Construction of additional storage tanks at Nairobi Terminal	One additional storage tanks at Nairobi Terminal	One additional storage tank at Nairobi Terminal	One additional storage tank at Nairobi Terminal	One additional storage tank at Nairobi Terminal	One additional storage tank at Nairobi Terminal	Ministry of Energy Petroleum
Expansion of truck loading facilities at Eldoret Depot	1	1	1	1		Ministry of Energy Detroleum
Installation of integrated security systems in all KPC's depots	1	1	1	1		Ministry of Energy Petroleum
Expansion of NOCK Market share	20	20	20	20	20	Ministry of Energy Petroleum
Construction of new Oil Storage Terminal at Konza City.	1	2	£	£	ĸ	Ministry of Energy

.

KENYA VISION 2030 FLAGSHIP PROJECTS			ANNUAL OUTPUT			AGENCY HESPONSIBLE FOR REPORTING
	2013/2014	2014/2015	2015/2016	2016/2017	2017/2018	
¹ ENERGY						
along Mombasa- Nairobi Oil pipeline						
Oil Exploration and exploitation.	2	2	2	2		Ministry of Energy Petroleum
Construction of LPG Storage, Bottling and Distribution Facilities	200 LPG Storage, Bottling and Distribution Facilities constructed	300 LPG Storage, Bottling and Distribution Facilities	200 LPG Storage, Bottling and Distribution Facilities	150 LPG Storage, Bottling and Distribution Facilities		Ministry of Energy Petroleum
Construction of additional storage tanks at Nairobi Terminal	One additional storage tanks at Nairobi Terminal	One additional storage tank at Nairobi Terminal	One additional storage tank at Nairobi Terminal	One additional storage tank at Nairobi Terminal	One additional storage tank at Nairobi Terminal	Ministry of Energy Petroleum
Expansion of truck loading facilities at Eldoret Depot	1	1	1	1		Ministry of Energy Petroleum
Installation of integrated security systems in all KPC's depots	1	1	1	1		Ministry of Energy Petroleum
Expansion of NOCK Market share	20	żo	20	20	20	Ministry of Energy Petroleum
Construction of new Oil Storage Terminal at Konza City.	1	2		3	e	Ministry of Energy Petroleum

ENERGY

ï

A. IC
2014/2015
Works to be done are Silo Park, drainage, Road works and remaining interior works not covered in phase one.
7 Mw available
Optimization up to Feasibility Report Study 10 production wells drilled Power plant designed
6 Production wells built Power plant re-designed
30 Mw available
Project funds sourced

KENVA VISION 2030 FLAGSHIP PROJECTS			ANNUAL OUTPUT			AGENCY RESPONSIBLE FOR REPORTING
	2013/2014	2014/2015	9102/5072	2016/2017	2017/2018	
ENERGY						
Interconnector of 300 Mw Electricity Installed				installed		Petroleum
400 Kv line (of 100 Mw) Transmission line project between Arusha and Nairobi Constructed		Feasibility study up-dated	Funds mobilized	Construction begun	400 kV line (100 MW)	Ministry of Energy & Petroleum
200 km Olkaria - Lesso 220 KV Transmission Line Constructed		Bidding process completed	40 Km constructed	Additional 100 Km constructed	Total 200 Km constructed	Ministry of Energy & Petroleum
200 Km Lesso - Tororo 220 KV Transmission Line Constructed		Bidding process completed	40 Km constructed	Additional 120 Km constructed	Total 200 Km constructed	Ministry af Energy & Petroleum
1500 Km 132KV Back-Bone Transmission Lines Project		200 Km completed	Additional 400 km completed	Additional 900 Km completed	Total 1500 Km completed	Ministry of Energy & Petroloum
10 Mw Klambere Unit Upgrade from 72 to 82 Mw		10 Mw additional capacity commissioned	ł	_1	ť	Ministry of Energy & Petroleum
450 km Nairobi – Mombasa 400 KV Transmission Line Constructed		Construction contract awarded	135 Km completed	Additional 180 Km completed	Total 450 Km completed	Ministry of Energy & Petroleum
90 Mw Rabai Power MSD Installed		90 Mw capacity commissioned	8	1	x	Ministry of Energy & Petroleum
20 Mw Tana Power Station		10 Mw available	Total 20 Mw available		E,	Ministry of Energy &

KENYA VISION 2030 FLAGSHIP PROJECTS			ANNUAL OUTPUT			AGENCY RESPONSIBLE FOR RESPONSIBLE FOR
	\$102/E102	2014/2015	5015/2016	2016/2017	2017/2018	
¹ ENERGY						
5 Mw KENGEN Ngong Wind Plant Built	4	5 Mw additional capacity commissioned	1	а. Т.		Ministry of Energy & Petroleum
240 Mw Medium-Speed Diesel Plants Built Around Nairobi		50 Mw available	Total 240 Mw available	1	1.3	Ministry of Energy & Petroleum
120 Mw KENGEN Medium- Speed Diesel Plan Built at Kipevu		25 Mw available	Total 120 Mw available			Ministry of Energy & Petroleum
700 Mw High Grand falls Multi-Purpose Dam Built						Ministry of Energy & Petroleum
120 Mw Magwagwa Multi- Purpose Dam Bult						Ministry of Energy & Petroleum
60 Mw Arror Multi- Purpose Dam Bult						Ministry of Energy & Petroleum
50 Mw Nandi Forest Multi- Purpose Dam Bullt		a.				Ministry of Energy & Petroleum
19 Mw from Athi River Mining Coal Power Station Built		1 Mw available	Additional 7 Mw available	Total 19 Mw available	67	Ministry of Energy & Petroleum

KENYA VISION 2030 FLAGSHIP PROJECTS			ANNUAL OUTPUT			AGENCY RESPONSIBLE FOR REPORTING
	2013/2014	2014/2015	2015/2016	2102/5017	2017/2018	
ENERGY						
300 Mw Wind Power Station Built at Lake Turkana		15 MW available	Additional 60 Mw available	Additional 90 Mw available	Total 300 Mw available	Ministry of Energy & Petroleum
Appraisal to ascertain quality and viability of coal deposits in Mui Basin of Kitui and Mwingi carried out		20 wells dug Feasibility report prepared	1			Ministry of Energy & Petroleum
LPG handling Facilities Installed in Mombasa		Tender awarded and construction work begun. Twenty (20) percent o f construction expected to be finished	6,000 MT			Ministry of Energy & Petroleum
LPG handling facilities in Nairobi		Tender awarded and construction work begun. Ten (10) percent of construction expected to be finished	2,000 MT			Ministry of Energy & Petroleum
Oil Pipeline from Eldoret Extended 352 Km to Kampala		90%	65%	100% (352 Km Pipeline)		Ministry of Energy & Petroleum
325 Km – 14 inch Parallel Pipeline from Nairobi to Eldoret Constructed		15%	60%	100% (325 Km - 14 inch Pipeline)		Ministry of Energy & Petroleum
Energy Access Scaled-up with 2,000,000 New		400,000 new connections completed	200,000 additional connections	200,000 additional connections	200,000 additional connections	Ministry of Energy & Petroleum

KENVA VISION 2030 FLAGSHIP PROJECTS			ANNUAL OUTPUT			AGENCY RESPONSIBLE FOR
	2013/2014	2014/2015	2015/2016	2016/2017	2017/2018	
¹ ENERGY						
250 Solar-Powered Generators Installed In Public Institutions		54 generators installed	75 generators installed	80 generators installed	81 generators installed	Ministry of Energy & Petroleum
Rural Electrification Programme implemented with 6,304 New Connections Done		340 new connections done	400 additional connections done	400 additional connections done	400 additional connections Ministry of Energy & Petroleum	Ministry of Energy & Petroleum

			ANNUAL OUTPUT			
KENYA VISION 2030 FLAGSHIP PROJECTS	2013/2014	2014/2015	2015/2016	2016/2017	2017/2018	AGENCY REPORTING FOR REPORTING
ANDS		T UNDER DUTIN	A CONTRACTOR OF A CONTRACTOR A CONTR			Annual of the second
National Land Information Management System developed (National Land Registry)		Digitised land records for Central land registry Framework for National Land Information Management System developed	Digitised land records for Nairobi land registry 15 percent of National Land information Management System completed	Digitised land records for Mombasa land registry Additional 15 percent of National Land Information Management System completed	Digitised land records for other land registries Countrywide Additional 15 percent of National Land Information Management system completed	Ministry of Lands, Housing & Urban Development
National Land Title register developed						Ministry of Lands, Housing & Urban Development
Sixteen (16) Land Registry Offices Constructed and another Sixteen (16) Rehabilitated Annually		4 land registries constructed 4 land registries rehabilitated	4 land registries constructed 4 land registries rehabilitated	4 land registries constructed 4 land registries rehabilitated	4 land registries constructed 4 land registries rehabilitated	Ministry of Lands, Housing & Urban Development
National Land Use/Spatial Plan developed		Concept paper finalized. Thematic groups operationalised	National Land Use/Spatial Plan drafted	National Land Use/Spatial Plan approved	National Land Use /Spatial Plan implemented	Ministry of Lands, Housing & Urban Development

			ANNUAL OUTPUT			
KENYA VISION 2030 FLAGSHIP PROJECTS	2013/2014	2014/2015	2015/2016	2016/2017	2017/2018	AGENCY RESPONSIBLE FOR REPORTING
LANDS		And Design	and the second	North States	And Descent	
County Land Use/Spatial Plan developed		Concept paper finalized. Thematic groups operationalised	National Land Use/Spatial Plan drafted	National Land Use/Spatial Plan approved	National Land Use /Spatial Plan implemented	Ministry of Lands, Housing & Urban Development
Land use plans for three (3) Resort Cities (at the coast and isiolo) Developed		Concept paper for two resort cities, Diani/Ukunda and Kilifi finalized	Land use plan for two resort cities Diani/Ukunda and Kilifi drafted	Land use plan for two resort cities Diani/Ukunda and Kilifi finalized	Concept paper for Isiolo resort city drafted	Ministry of Lands, Housing & Urban Development
Kenya National Spatial Data Infrastructure developed						Ministry of Lands, Housing & Urban Development
National Land Information Management System (NLIMS)	Design and develop the integrated GIS based National Land Information Management System Upscale safeguarding and digitization of land paper records	*				

			ANNUAL OUTPUT			
KENYA VISION 2030 FLAGSHIP PROJECTS	2013/2014	2014/2015	2015/2016	2016/2017	2017/2018	AGENCY RESPONSIBLE FOR REPORTING
LANDS			No. of the second			Turbul Statute
National Land Title Register	Finalize registration and issue 540,000 titles					
Modernization of Land Registries	+					
National Spatial Plan	Complete the Draft National Spatial Plan.				× *	
County Spatial Plans	Reviewing and finalizing physical planning manuals, guidelines and standards					
Kenya National Spatial Data Infrastructure (KNSDI)	Acquisition of satellite imagery for the whole country and aerial photography for urban (Standardized spatial infrastructure) Construction and equipping of 7 geodetic reference point	*				

			ANNUAL OUTPUT			
KENYA VISION 2030 FLAGSHIP PROJECTS	2013/2014	2014/2015	2015/2016	2016/2017	2017/2018	AGENCY RESPONSIBLE FOR REPORTING
LANDS	のないのであるのないない	South and a state of the state	Charles and a second	They all and a second		South and the state of the second
	Map digitization software (creation of cadastral databases accounting to 10% of the Country's geospatial data)				1	
Land Adjudication and Titling Programme	Finalize and operationalize Community Land Bill Finalize 254,000					
	tand and adjudication parcels for registration					
Installation of physical and social infrastructure in slums and informal settlements in selected urban areas	Construct physical and social infrastructure in Kibera Soweto East village Zone A.					
	Construction of 812 housing units					
	Construction of youth vocational		·			

1.8

LAND

			ANNUAL OUTPUT			
KENYA VISION 2030 FLAGSHIP PROJECTS	2013/2014	2014/2015	2015/2016	2016/2017	2017/2018	AGENCY RESPONSIBLE FOR REPORTING
LANDS						
	centre, Jua Kali sheds and market centres, nursery school, garbage collection points emphasizing on green water harvesting, solar power for lighting and hot water (green economy).					

LAND

14

		ANNUAL OUTPUT			AGENCY RESPONSIBLE FOR REPORTING
	2014/2015	2015/2016	2016/2017	2017/2018	
Bu	Bus transit system in operation in Nairobi.	Metropolitan Mass rapid transit programme in place	Metropolitan Mass rapid transit programme operation al	•	Ministry of Lands, Housing & Urban Development
		Commuter rail modernization commenced	New commuter rail in place		Ministry of Lands, Housing & Urban Development
Construct Non- Motorized Transport facilities within Nairobi Metropolitan Region.					Ministry of Lands, Housing &, Urban Development
Construction of Ruiru sewerage and storm water management Rehablittation of Storm Water Drainage Systems					Ministry of Lands, Housing & Urban Development

KENYA VISION 2030 FLAGSHIP PROJECTS			ANNUAL OUTPUT			AGENCY RESPONSIBLE FOR REPORTING
1	2013/2014	2014/2015	2015/2016	2016/2017	2017/2018	
NAIROBI METROPOLITAN	N					
Nairobi functioning as a 24 hour City		200 street lights installed in the CBD. Violent crime in Nairobi reduced by 40 percent CCTV cameras installed	Violent crime in Nairobi reduced by 50 percent CCTV cameras installed	Violent crime in Nairobi reduced by 60 percent CCTV cameras installed	• • • •	Ministry of Lands, Housing & Urban Development
		Traffic decongested by 20 percent	Traffic decongested by 30 percent	Traffic decongested by 40 percent		
		20Km of Bitumen road constructed.				
		Safety and security working group established.				
Metropolitan Road Safety Programme Implemented		Non-motorized Transport (NMT) along 1 ^{tt} Avenue Eastleigh and along Muthurwa completed Road fatalities reduced by 50 percent	Additional non- motorized Transport constructed in selected areas Road fatalities reduced by 55 percent	Metropolitan road safety Master plan Developed Road fatalities reduced by 60 percent	Metropolitan road safety Master plan Implemented	Ministry of Lands, Housing & Urban Development

KENYA VISION 2030 FLAGSHIP PROJECTS			ANNUAL OUTPUT			AGENCY RESPONSIBLE FOR REPORTING
	2013/2014	2014/2015	2015/2016	2016/2017	2017/2018	
NAIROBI METROPOLITAN	AN					
One Hundred (100) Housing Units Constructed Annually to Reduce Slums in NMR		100 housing units constructed	100 housing units constructed	100 housing units constructed	100 housing units constructed	Ministry of Lands, Housing & Urban Development
Five Strategic Integrated Development Plans developed for designated urban areas						Ministry of Lands, Housing & Urban Development
Implementation of Cities and Urban Areas Act of 2011	*			4		Ministry of Lands, Housing & Urban Development
Preparation of Integrated Development Plans for designated urban areas as defined in the Urban Areas and Cities Act 2011	Preparation of Strategic Urban Development Plans for Busia, Bomet, Kisil, Maralal, Mariakani, Meru and Lodwar. Preparation of Regional Strategic Urban Development Plans for Wajir, Muranga, Lamu, Marakwet, Narok, Nanyuki and Saya. Digital Mapping and	* .				Ministry of Lands, Housing & Urban Development

KENVA VISION 2030 FLAGSHIP PROJECTS			ANNUAL OUTPUT			AGENCY RESPONSIBLE FOR REPORTING
	2013/2014	2014/2015	2015/2016	2016/2017	2017/2018	
NAIROBI METROPOLITAN	AN					
	Preparation of Strategic Urban Development Plans for Kakarnega, Malindi, Nyeri, Eldoret, Embu, Naivasha, Thika, Kituli, Machakos, Nakuru, Mombasa and Kericho KMP towns					
Technical assistance and support to County Governments In planning, urbanization and infrastructure development	Complete construction of Karatina, Tulia/Kyamatu, Kikima and Litein markets					Ministry of Lands, Housing & Urban Development
Completion, review and harmonization of legal and institutional framework governing urbanization	*	*	1.			Ministry of Lands, Housing &, Urban Development
Finalization and implementation of National Urban Development Policy and Markets Development Policy	8		4			Ministry of Lands, Housing & Urban Development
Finalization and implementation of Physical Development Plans for Resort Cities of		18			4	Ministry of Lands, Housing & Urban Development

NAIROBI METROPOLITAN

Z014/2015 Z015/2016
N Construct Non- Motorized Transport facilities within Nairobi Metropolitan Region.
Construction of Ruiru sewerage and storm water management Rehabilitation of Storm Water Drainage Systems
Installation Surveillance Cameras within Nairobi Metropolitan Region

KENYA VISION 2030 FI AGSHIP PROJECTS			ANNUAL OUTPUT			AGENCY RESPONSIBLE FOR
	2013/14	2014/2015	2015/2016	2016/2017	2017/2018	REPORTING
PUBLIC SECTOR REFORMS	WS					
Results Based Management Institutionalized in the Public Service	RRIs and BPR carried out at national and county levels	RRIs and BPR carried out at national and county levels	RRIs and BPR carried out at national and county levels	RRIs and BPR carried out at national and county levels	RRIs and BPR carried out at national and county levels	Ministry of Devolution & Planning
47 Huduma Centres built in all the Counties	10 Huduma Centres built in all the Counties established	37 Huduma Centres built in all the Counties established				Ministry of Devolution & Planning
Real-time Performance Management System developed		Real-time Performance Management System established	Real-time Performance Management System operationalized			Ministry of Devolution & Planning
Foreign service Academy established	Foreign service bill prepared	Foreign Service Board Management appointed	Foreign service Academy operatioralized			Ministry of Devolution & Planning
e-procurement system developed	e-procurement system developed	e-procurement system operationalized	e-procurement system operationalized	e-procurement system operationalized	e-procurement system operationalized	The National Treasury

AGENCY	REPORTING REPORTING		Ministry of Interlor & National Government Co- ordination	uses Ministry of Interior & National Government Co- ordination	Ministry of Interior & National Government Co- ordination		
	2017/2018			975 staff houses constructed	Forensic Laboratory commissioned		
	2015/2017			975 staff houses constructed	Phase IV completed		
ANNUAL OUTPUT	\$102/\$102			975 staff houses constructed	Phase III completed		
M	2014/2015	VMENT		975 staff houses constructed	Phase II completed		
	\$102/E102	INTERIOR AND COORDINATION OF NATIONAL GOVERNMENT		1000 staff houses constructed	Phase I completed	A video conferencing system established in Nairobi city linking the offices of iG, APS DIG, Directorate of CID and KPS DIG.	
KENYA VISION 2030	FLAGSHIP PROJECTS	INTERIOR AND COORDIN	Completion of six (6) ongoing prison facilities at Mwingi, Nyamira, Kwale, Kaloleni, Vihiga and Rachuonyo	Construction 4,000 of Prison staff houses and new prisoner's wards	Completion of Forensic Laboratory	Installation of CCTV cameras in major urban towns, and establishment of a command and Control Centre	Establishment of the National Security Data Centre

AGENCY	RESPONSIBLE FOR REPORTING	
	2017/2018	
	2016/2017	
ANNUAL OUTPUT	2015/2016	
AN	2014/2015	
	2013/2014	2,000 police houses constructed
KENYA VISION 2030	FLAGSHIP PROJECTS	Construction of Police 2,000 police houses Houses constructed

KENYA VISION 2030 ELACCUE DEOLECTS		The second	ANNUAL OUTPUT			AGENCY RESPONSIBLE
	2013/2014	2014/2015	2015/2016	2016/2017	2017/2018	+ FOR REPORTING
IMMIGRATION						
Integrated Population Registration System Established		Linkages with PRAs and Enhance support systems	Support systems enhanced and training carried out	Support systems enhanced and training carried out	System fully deployed	Ministry of Interior & National Government Co- ordination
Biometric Border Management System completed		Needs assessment completed Benchmarking on best practices completed	System Specification in place Tenders issued	Equipment procured and installed	System operational	Ministry of Interior & National Government Co- ordination
Biometric Passport Issuing System completed		Biometric passport system in place in NBI as Pilot	Biometric passport system rolled out in Kisumu, Msa and Eldoret.	Roll out in Missions Abroad	System fully deployed	Ministry of Interior & National Government Co- ordination
Refugee Management System developed		Needs assessment completed Benchmarking on Best Practices completed	System specification in place Tenders issued	Equipment procured and installed	System operational	Ministry of Interior & National Government Co- ordination

KENYA VISION 2030			ANNUAL OUTPUT			AGENCY RESPONSIBLE
FLAGSHIP PROJECTS	2013/2014	2014/2015	2015/2016	2016/2017	2017/2018	
IMMIGRATION						
CRD System developed		System Specification In place System procured and installed			1	Ministry of Interior & National Government Co- ordination

OUTPUT	/2015 2016/2017 2017/2018 REPORTING		ster plan Model for the two investors sourced for Ministry of East resort cities developed the two projects African Community Africans, Commerce & Investment plan prepared	Ministry of East African Community Affiairs, Commerce & Tourism	Increased Bed capacity increased Bed capacity increased Ministry of East African Community African Community African Commerce & Tourism	decrease in 30 percent increase in 50 percent increase in Ministry of East revenue yield African Community African Commerce & Bestion in Reduced congestion in Reduced congestion in Tourism Darks.
ANNUAL OUTPUT	2015/2015 2016/2017		aster plan Model for the two resort cities developed Investment plan prepared			crease in 30 percent increase in revenue yield estion in Reduced congestion in parks. the premium parks.
ANNU	2014/2015		Bench Marking Visits to Detailed M two resort cities undertaken Resort city boundaries delineated		Bed capacity increased Bed capac	10 percent increase in 15 percent increase in revenue yield revenue yield Reduced congestion in Reduced cong the premium parks.
	2013/2014	1	land secured for the resort cities			
	KENYA VISION 2030 FLAGSHIP PROJECTS	TOURISM	Development of Isiolo and Lake Turkana Resort Cities:	Lamu, Isiolo and Lake Turkana resort cities developed	Premium park initiative Implemented	Under-utilized Parks Initiative Implemented

TOURISM

72

	AGENCY RESPONSIBLE FOR REPORTING		Ministry of East African Community Affairs, Commerce & Tourtsm	Ministry of East African Community Affairs, Commerce & Tourism	Ministry of East African Community Affairs, Commerce & Tourism			
	2017/2018							
	2016/2017							
ANNUAL OUTPUT	2015/2016			X camp sites established				
	2014/2015			Premier Science park established				*
	*IOZ/ELOZ				Development of the National Museum of Kenya (NMK) Nairobi Circuit	Gazettement of new heritage sites;	Heritages sites, monument rehabilitation and maintenance promotion	Heritage research programs, and New museums and associated strategic areas in
	KENYA VISION 2030 FLAGSHIP PROJECTS	TOURISM	Maasai Mara National Reserve rebranded	Lake Turkana Basin rebranded (Eden cradie of humankind)	Niche Tourism Products developed.			

TOURISM

	AGENCY RESPONSIBLE FOR REPORTING			Ministry of East African Community Affairs, Commerce & Tourism	Ministry of East African Community Affairs, Commerce & Tourism	Ministry of East African Community Affairs, Commerce & Tourism
	2017/2018				Refurbishment (50 rooms and above) Eco-facilities (10-30 rooms) SMEs (10-30 rooms) Other tourism facilities	100 percent of the project completed
	2016/2017				Refurbishment (50 rooms and above) Eco-facilities (10-30 rooms) SMEs (10-30 rooms) Other tourism facilities	60 percent of the project completed
ANNUAL OUTPUT	2015/2016				Refurbishment (50 rooms and above) Eco-facilities (10-30 rooms) SMEs (10-30 rooms) Other tourism facilities	30 percent of the project completed
	2014/2015				Refurbishment (50 rooms and above) Eco-facilities (10-30 rooms) SMEs (10-30 rooms) Other tourism facilities	Environmental Impact Assessment carried out
	2013/2014		counties.			
	KENYA VISION 2030 FLAGSHIP PROJECTS	TOURISM		X Agro-tourism sites established	Quality beds to be provided in: Kakamega forest - 200 Ruma - 400 Mt Egon - 200 Mt Egon - 200 Marsabit - 300 Tana River - 200 Lake Victoria - 1,200	Bomas Amusement Park Developed

KENYA VISION 2030			ANNUAL OUTPUT			AGENCY RESPONSIBLE
FLAGSHIP PRUJECTS	2013/2014	2014/2015	2015/2016	2016/2017	2017/2018	
TRADE		No. of Concession, Name				
One wholesale hub built in Maragua	30% of the Wholesale hub completed	40% of the Wholesale hub completed	60% of the Wholesale hub completed	80% of the Wholesale hub completed	100% of the Wholesale hub completed	Ministry of East African Community Affairs, Commerce & Tourism
1,500 producer business group profiled	350 PBG profiled	300 additional PBG profiled	300 additional PBG profiled	300 additional PBG profiled	250 additional PBG profiled	Ministry of East African Community Affairs, Commerce & Tourism
One pilot tier 1 retail market built in Athi River	30% of the tier 1 retail market completed	40% of the tier 1 retail market completed	60% of the tier 1 retail market completed	80% of the tier 1 retail market completed	100% of the tier 1 retail market completed	Ministry of East African Community Affairs, Commerce & Tourism
Credit Guarantee Scheme and Export Development Fund established	Draft Policy on Credit Guarantee Scheme and Export Development Fund and Draft Bill approved by Cabinet	Bill on Operationalization of the Scheme enactment by Parliament	CGS operationalized	CGS operationalized	CGS operationalized	Ministry of East African Community Affairs, Commerce & Tourism

TRADE

KENYA VISION 2030			ANNUAL OUTPUT			AGENCY RESPONSIBLE
FLAGSHIF FROJECIS	2013/2014	2014/2015	2015/2016	2016/2017	2017/2018	- FOR REPORTING
TRADE						Super-
Forty Seven (47) Micro Small and Medium Enterprise (MSME) Center of Excellence built						Ministry of East African Community Affairs, Commerce & Tourism
Establish an Export Development Fund	Establishment of an EDF1 approved by the Cabinet	Resources allocated by the National Treasury	EDF operationalized	EDF operationalized	EDF operationalized	Ministry of East African Community Affairs, Commerce & Tourism
Establishment of Distribution Infrastructure (warehouses and business information centres): Kinshasa (DRC), Lubumbashi (DRC), Juba (South Sudan), Dubai (UAE)	Identification of appropriate facilities and acquisition of necessary registrations and appropriate licenses & permits from both Kenya	Operationalization of Kinshasa Distribution Infrastructure (warehouse) Identification of appropriate facilities and	Operationalizatio n of Lubumbashi Distribution Infrastructure (warehouse) identification of appropriate facilities and	Operationalizati on of Juba Distribution Infrastructure (warehouse) Identification of appropriate facilities and	Operationalization of Dubai Distribution Infrastructure (warehouse)	Ministry of East African Community Affairs, Commerce & Tourism

¹ A Cabinet Memorandum has been developed and will be presented to the Cabinet

TRADE

76

KENYA VISION 2030			ANNUAL OUTPUT			AGENCY RESPONSIBLE
FLAGSHIP PROJECTS	2013/2014	2014/2015	2015/2016	2016/2017	2017/2018	
TRADE			and		All and a second second	
One wholesale hub built in Maragua	30% of the Wholesale hub completed	40% of the Wholesale hub completed	60% of the Wholesale hub completed	80% of the Wholesale hub completed	100% of the Wholesale hub completed	Ministry of East African Community Affairs, Commerce & Tourism
1,500 producer business group profiled	350 PBG profiled	300 additional PBG profiled	300 additional PBG profiled	300 additional PBG profiled	250 additional PBG profiled	Ministry of East African Community Affairs, Commerce & Tourism
One pilot tier 1 retail market built in Athi River	30% of the tier 1 retail market completed	40% of the tier 1 retail market completed	60% of the tier 1 retail market completed	80% of the tier 1 retail market completed	100% of the tier 1 retail market completed	Ministry of East African Community Affairs, Commerce & Tourism
Credit Guarantee Scheme and Export Development Fund established	Draft Policy on Credit Guarantee Scheme and Export Development Fund and Draft Bill approved by Cabinet	Bill on Operationalization of the Scheme enactment by Parliament	CGS operationalized	CGS operationalized	CGS operationalized	Ministry of East African Community Affairs, Commerce & Tourism

KENYA VISION 2030			ANNUAL OUTPUT			AGENCY RESPONSIBLE
	2013/2014	2014/2015	2015/2016	2016/2017	2017/2018	
TRADE			Support of the local division of the local d			
Forty Seven (47) Micro Small and Medium Enterprise (MSME) Center of Excellence built					1	Ministry of East African Community Affairs, Commerce & Tourism
Establish an Export Development Fund	Establishment of an EDF1 approved by the Cabinet	Resources allocated by the National Treasury	EDF operationalized	EDF operationalized	EDF operationalized	Ministry of East African Community Affairs, Commerce & Tourism
Establishment of Distribution Infrastructure (warehouses and business information centres): Kinshasa (DRC), Lubumbashi (DRC), Juba (South Sudan), Dubai (UAE)	Identification of appropriate facilities and acquisition of necessary registrations and appropriate licenses & permits from both Kenya	Operationalization of Kinshasa Distribution Infrastructure (warehouse) Identification of appropriate facilities and	Operationalizatio n of Lubumbashi Distribution Infrastructure (warehouse) Identification of appropriate facilities and	Operationalizati on of Juba Distribution Infrastructure (warehouse) Identification of appropriate facilities and	Operationalization of Dubai Distribution Infrastructure (warehouse)	Ministry of East African Community Affairs, Commerce & Tourism

¹ A Cabinet Memorandum has been developed and will be presented to the Cabinet

TRADE

KENYA VISION 2030			ANNUAL OUTPUT			AGENCY RESPONSIBLE
FLAGSHIP PROJECTS	2013/2014	2014/2015	2015/2016	2016/2017	2017/2018	
TRADE					and the second second	
	and DRC for	acquisition of	acquisition of	acquisition of		
	operationalization	necessary	necessary	hecessary		
	of Kinshasa	registrations and	registrations and	registrations		
	Distribution	appropriate	appropriate	and appropriate	2	
	Infrastructure	licenses & permits	licenses & permits	licenses &		
	(warehouse)	from both Kenya	from both Kenya	permits from		
		and DRC for	and South Sudan	both Kenya and		
		operationalization	for	UAE for		
		of Lubumbashi	operationalization	operationalizati	2	
		Distribution	of Juba	on of Dubai		
		Infrastructure	2 Distribution	Distribution		
		(warehouse)	Infrastructure	Infrastructure		
			(warehouse)	(warehouse)		

TRADE

.

² The establishment of the Distribution Infrastructure in Juba (South Sudan) will be dependent on the political stability and security

situation in the region

77

KENYA VISION 2030			ANNUAL OUTPUT			AGENCY RESPONSIBLE
FLAGSHIP PROJECTS	2013/2014	2014/2015	9102/5102	2016/2017	2017/2018	FOR REPORTING
OIL AND OTHER MINERAL RESOURCES	L RESOURCES					
Geological Data Centre established	Private Sector to fund Geological Data Centre identified	Geological Data sets operationalized	Geological Data sets operationalized	Geological Data sets operationalized	Geological Data sets operationalized	Ministry of Mining
	Agreement signed					
	Cabinet Memo developed					
	Cabinet Approval					
	Parliament Approval					
A national airborne geo- physical survey undertaken	MOU entered Commercial Agreement signed Funding from Chinese	25% of country covered by airborne geo- physical survey	50 % of country covered by airborne geo- physical survey	75 % of country covered by airborne geo- physical survey	100 % of country covered by airborne geo-physical survey	Ministry of Mining
	Government secured	Survey maps showing areas of relevant mineral interest	Survey maps showing areas of relevant mineral	Survey maps showing areas of relevant mineral interest	Survey maps showing areas of relevant mineral interest	

KENYA VISION 2030			ANNUAL OUTPUT			AGENCY RESPONSIBLE
FLAGSHIP PROJECTS	2013/2014	2014/2015	2015/2016	2016/2017	2017/2018	
OIL AND OTHER MINERAL RESOURCES	L RESOURCES					
		Ground follow up of areas ôf interest	interest Ground follow up of areas ôf interest	Ground follow up of areas of interest	Ground follow up of areas of interest	
International accredited mineral certification laboratory	Laboratory constructed Laboratory equipped Private firm identified to operate the laboratory under PPP	Minerals certified and graded	Minerals certified and graded	Minerals certified and graded	Minerals certified and graded	Ministry of Mining
Mining and Mineral Audit Agency established	Mining and Mineral Audit Unit created Staff identified Unit operationalized	Mineral valuation	Mineral valuation	Mineral valuation	Mineral valuation	Ministry of Mining

KENYA VISION 2030			ANNUAL OUTPUT			AGENCY RESPONSIBLE
	2013/2014	2014/2015	2015/2016	2016/2017	2017/2018	
OIL AND OTHER MINERAL RESOURCES	L RESOURCES					
Mineral and metal commodity exchange established	Meetings with key stakeholders- Central Bank of Kenya, Capital Markets Authority & Nairobi Stock Exchange held	Volume & value of futures traded	Volume & value of futures traded	Volume & value of futures traded	Volume & value of futures traded	Ministry of Mining
	Committee formed Cabinet Memo prepared					
	Sessional Paper prepared					
	Parliamentary approval					
	Mineral and Metals Commodity Exchange operationalized					

OIL AND OTHER MINERAL RESOURCES

KENYA VISION 2030			ANNUAL OUTPUT			AGENCY RESPONSIBLE
FLAGSHIP PROJECTS	2013/2014	2014/2015	2015/2016	2016/2017	2017/2018	
OIL AND OTHER MINERAL RESOURCES	RESOURCES					
47 special mineral processing economic zones established	Land identified Land gazetted	Volume of minerals produced	Volume of minerals produced	Volume of minerals produced	Volume of minerals produced	Ministry of Mining
	Mining firms applications processed					
Commercial production of Kwale mineral sands project (titanium)	Royalty for titanium produced agreed on between the manufacturer and stakeholders	Volume of Titanium produced	Volume of titanium produced	Volume titanium produced	Volume titanium produced	Ministry of Mining
A single fiscal regime for mining developed	Analysis of fiscal regimes Harmonization of fiscal regimes	A single fiscal regime	A single fiscal regime	A single fiscal regime	A single fiscal regime	Ministry of Mining
	A single fiscal regime developed		·			

KENYA VISION 2030			ANNUAL OUTPUT			AGENCY RESPONSIBLE
	2013/2014	2014/2015	2015/2016	2016/2017	2017/2018	FOR REPORTING
OIL AND OTHER MINERAL RESOURCES	L RESOURCES					
Value Addition Centers established	Land identified and acquired Miners sensitized	2 value addition centres established	1 value addition centre established	1 value addition centre established	1 value addition centre established	Ministry of Mining
A single fiscal regime for mining developed	Analysis of fiscal regimes Harmonization of fiscal regimes A single fiscal regime developed	A single fiscal regime	A single fiscal regime	A single fiscal regime	A single fiscal regime	Ministry of Mining

KENYA VISION 2030 FLAGSHIP PROJECTS			ANNUAL OUTPUT			AGENCY RESPONSIBLE FOR
	2013/2014	2014/2015	2015/2016	2016/2017	2017/2018	REPORTING
EDUCATION AND TRAINING	NG					
46,000 classrooms for ECDE built						Ministry of Education, Science & Technology
48,000 trained ECDE teachers recruited	24,000 teachers recruited	6,000 teachers recruited	6,000 teachers recruited	6,000 teachers recruited	6,000 teachers recruited	Ministry of Education, Science & Technology
50 competency assessment centers established		20 centers established	10 centers. established	10 centers established	10 centers established 10 centers established	Ministry of Education, Science & Technology
6.5 million laptops distributed to standard one pupils	 million laptops distributed to standard one pupils 	1.3 million laptops distributed to standard one pupils	 million laptops distributed to standard one pupils 	 1.3 million laptops distributed to standard one pupils 	 1.3 million laptops distributed to standard one pupils 	Ministry of Education, Science & Technology
47 Education Management Information Systems established in the counties	Framework for establishment of ECDE resource centres in the counties developed					Ministry of Education, Science & Technology
3,000 classrooms rehabilitated in 1,500 primary schools	600 classrooms rehabilitated in 200 primary Schools	750 classrooms rehabilitated in 375 primary schools	750 classrooms rehabilitated in 375 primary schools	750 classrooms rehabilitated in 375 primary schools	750 classrooms rehabilitated in 375 primary schools	Ministry of Education, Science & Technology
4,400 classrooms constructed for Adult and Continuing Education						Ministry of Education, Science & Technology

CY NLE FOR	DNI		Science	Science	Science gy	Science By	Science
AGENCY RESPONSIBLE FOR	REPORTING		Ministry of Education, Science & Technology	Ministry of Education, Science & Technology	Ministry of Education, Science & Technology	Ministry of Education, Science & Technology	Ministry of Education, Science
	2017/2018		150 streams constructed in secondary schools	110 secondary schools rehabilitated			
	2016/2017		150 streams constructed in secondary schools	120 secondary schools rehabilitated		8	
ANNUAL OUTPUT	5015/2016		150 streams constructed in secondary schools 10 special secondary schools constructed	120 secondary schools rehabilitated		No.	
	2014/2015		 150 streams constructed in secondary schools 10 special secondary schools constructed 	120 secondary schools rehabilitated			4
	2013/2014						
KENYA VISION 2030 FLAGSHIP PROJECTS		EDUCATION AND TRAINING	600 new secondary schools constructed and 20 special secondary schools constructed	470 secondary schools rehabilitated	X Teachers recruited in arid and pastoral counties	X computer laboratories established in each of the ASALs primary schools	140 low cost boarding schools constructed in the ASAL counties

KENYA VISION 2030 FLAGSHIP PROJECTS		ANNUAL OUTPUT	OUTPUT		AGENCY RESPONSIBLE FOR
	\$107/5102	2015/2016	2015/2017	2017/2018	REPORTING
MEDICAL SERVICES AND PUBLIC HEALTH	LIC HEALTH				
Country- wide Scale up of Community Health High Impact Interventions	2986 community units established and trained 10 master trainers trained 6 million school children de- wormed correctly.	1640 CHEWS trained Community communication strategy developed	1640 CHEWS trained Community units linkages established	•	Ministry of Health
Improve access to Referral Systems	Referral strategy finalized and disseminated Pilot in 6 Counties conducted	Referral cases in all Facilities operating 24 hours effectively managed	Emergency response team and equipment established in all referral facilities Screening equipment installed in level 1 to 3 facilities.		Ministry of Health
Model level 4 hospitals constructed	Assessment tool developed Health facility infrastructure norms reviewed Road map developed	40 level 4 health facilities constructed or upgraded and equipped	30 level 4 health facilities constructed or upgraded and equipped	30 level 4 health facilities constructed or upgraded and equipped	Ministry of Health
Healthcare subsidies for social health protection	Framework for health subsidies established 30% of the indigents covered	50% of the indigents covered	70% of the indigents covered	100% of the indigents covered	Ministry of Health
58 e-health hubs established	8 national e-health hubs established	20 e-health hubs established	20 e-health hubs established	10 e-health hubs established	Ministry of Health
Modernize Kenvatta	Projects framework and	300-bed capacity	2000 accommodation	ICT network developed	Ministry of Health

KENYA VISION 2030 FLAGSHIP PROJECTS		ANNU	ANNUAL OUTPUT		AGENCY RESPONSIBLE FOR
	2014/2015	2015/2016	2016/2017	2017/2018	REPORTING
MEDICAL SERVICES AND PUBLIC HEALTH	BLICHEALTH		House and the		
National Hospital	funding model developed and sourced.	Private Hospital established	facility Constructed		
Modernize Moi Teaching and Referral Hospital	Projects framework and funding model developed and sourced.	Cancer Management Centre established.	Children Hospital constructed	Infrastructure and hospital equipment modernized	Ministry of Health

AGENCY RESPONSIBLE FOR REPORTING			MOEW&NR/KWS	MOEW&NR/KWS	MoEWNR, KFS, CFA	KFS, County Government, private sector	MoEW&NR	MoEW&NR	MOEW&NR
	2017/2018		2 dispersal areas mapped and secured		152,828 Ha. of catchment areas rehabilitated	2 alien and invasive species developed	2 Sectoral policies harmonised and implemented		2 of projects and pilot eco-community and renewable energy concepts developed
	2016/2017		2 dispersal areas mapped and secured		200,000 Ha of catchment areas rehabilitated	2 alien and invasive species developed	2 Sectoral policies harmonised and implemented		2 of projects and pllot eco- community and renewable energy concepts developed
ANNUAL OUTPUT	2015/2016		2 dispersal areas mapped and secured	2 drones (robot decoys) purchased	200,000 Ha. of catchment areas rehabilitated	2 alien and invasive species developed	2 Sectoral policies harmonised and implemented		2 of projects and pilot eco- community and renewable energy concepts developed
	2014/2015		2 wildlife corridors mapped and secured	2 drones (robot decoys) purchased	200,000 Ha of catchment areas rehabilitated	2 alien and invasive species developed	2 Sectoral policies harmonised and implemented		2 of projects and pilot eco- community and renewable energy concepts developed
	2013/2014	ITATION	e s mapped ured	2 drones (robot decoys) purchased	200,000 Ha of catchment areas rehabilitated	2 alien and invasive species developed	3 Sectoral policies harmonised and implemented	1 green strategy developed	2 of projects and pilot eco- community and renewable energy concepts developed
KENYA VISION 2030 FLAGSHIP PROJECTS		ENVIRONMENT AND SANITATION	Mapping and securing wildlife corridors and dispersal areas	Biodiversity monitoring and wildlife security Modernized	Rehabilitation of the five water towers and management of catchment areas	Forestry Research and Development	Strengthening Environmental Governance	Promotion and Piloting of Green Energy	Green energy implemented

KENYA VISION 2030 FLAGSHIP PROJECTS			ANNUAL OUTPUT			AGENCY RESPONSIBLE FOR REPORTING
AND CAN	2013/2014	2014/2015	2015/2016	2016/2017	2017/2018	
NC OWN	100 Km of urban rivers rehabilitated	100 Km of urban rivers rehabilitated	100 Km of urban rivers rehabilitated	100 Km of urban rivers rehabilitated	100 Km of urban rivers rehabilitated	MoEW&NR
Modernization of Meteorological Services	36 automatic weather station installed	1 automatic airport weather observing system 20 hydrometeorologic al stations (Tana Basin) Basin) 1 county weather and climate information centre information centre informatic weather station 12 automatic weather station 2 fixed weather buoys climate database management system (CLISYS) digital weather conference display high resolution picture	75 automatic weather stations 25 hydromet stations 1 automatic airport weather observing system upgrade of automatic message switching system	75 automatic weather stations 25 hydromet stations1 2 automatic airport weather observing system	95 automatic weather stations 25 hydromet stations1 2 automatic airport weather observing system	MEW&NR/KMD

KENYA VISION 2030 FLAGSHIP PROJECTS	N.		ANNUAL OUTPUT			AGENCY RESPONSIBLE FOR REPORTING
	2013/2014	2014/2015	2015/2016	2016/2017	2017/2018	
ENVIRONMENT AND SANITATION	NITATION					
		transmission system				
Advertent weather modification programme	7 of weather modification and research centre established	7 of weather modification and research centre established	7 of weather modification and research centre established	7 of weather modification and research centre established	7 of weather modification and research centre established	MOEW&NR
National Climate Change Action Plan implemented	1 Nationally Appropriate Mitigation Action (NAMA) developed & submitted to UNFCCC	climate change policy and the bill finalized National communication report to UNFCCC	Climate Change resource Centre established	National Climate change council established Climate Fund established	5 climate change projects implemented	MEW&NR

AGENCY RESPONSIBLE FOR		Ministry of Environment, Water & Natural Resources	Ministry of Environment, Water & Natural Resources	Ministry of Environment, Water & Natural Resources				d MEW&NR d in
	2017/2018	3,000 Ha planted	1 secured	2,500 Ha planted	10,000 Ha planted	107,500 Ha planted	5 community or , public/private organizations accessing international carbon market	Eco-community and renewable energy concepts developed in two (2) counties
	2016/2017	3,000 Ha planted	1 secured	2,500 Ha planted	10,000 Ha planted	95,000 Ha planted	National platform for carbon trading established	Eco-community and renewable energy concepts developed in two counties
ANNUAL OUTPUT	2015/2016	4,000 Ha planted	1 secured	2,500 Ha planted	10,000 Ha planted	82,500 Ha planted	National Carbon stock assessment undertaken	Eco-community and renewable energy concepts developed in two counties
	2014/2015	5,200 Ha planted	1 secured	2,500 Ha planted	10,000 Ha planted	70,000 Ha planted	Develop a system for estimating land based emissions in Kenya	Eco-community and renewable energy concepts developed in two counties
	2013/2014	5,200 Ha planted	1 secured	2,500 Ha planted	10,000 Ha planted	70,000 Ha planted	Undertake risk assessment for implementing REDD+ readiness Plan	Establish national and county government liaison forum on renewable energy
KENYA VISION 2030 FLAGSHIP PROJECTS		Forest Cover Increased by 10%	One (1) Wildlife Corridor/ Migratory Routes Secured from Human Activity Annually	Five (5) Water Towers Rehabilitated	Five (5) Water Towers Regenerated	Five (5) Water Towers Protected	Carbon trading schemes established	Eco-community and renewable energy concepts developed in eight counties

AGENCY RESPONSIBLE FOR	REPORTING	Ministry of Environment, Water & Natural Resources	
	2017/2018	Sensitive habitats guidelines prepared	70.09 sq.km. protected
	2016/2017	Sustainable tourism guidelines prepared	70.09 sq.km. protected
ANNUAL OUTPUT	2015/2016	Shoreline management strategy and guidelines drafted ICZM plan prepared	70.09 sq.km. protected
	2014/2015	Pollution prevention g guidelines drafted ICZM Management Information system	70.09 sq.km. protected 70.09 sq.km. protected 70.09 sq.km. protected protected
	2013/2014	Pollution prevention g guidelines drafted ICZM Management information system	70.09 sq.km. protected
KENYA VISION 2030 FLAGSHIP PROJECTS		Proportion Of Gazetted Marine Areas Protected	

NATIONAL REPORTING FRAMEWORK COUNTY AND CONSTITUENCY MONITORING

PART III

PART III: NATIONAL REPORTING FRAMEWORK

County / Constituency Name:

County / Constituency No:

Funds Received by the Country/Constituency o/w Image Received (all sources) Ksh/ P O/w CDF Ksh/ N N O/w M Ksh/ N N N N N<	No.	CONSTITUENCY RESULT	INDICATOR	UNIT	JUL-SEPT (YR)	OCT-DEC (YR)	JAN-MAR (YR)	APR - JUN (YR)	TOTAL	DATA SOURCE
Funds Received by the Country/Constituency Funds Received (all sources) o/w CDF o/w CDF o/w CDF county Expenditure Pelow and specify) o/w County Expenditure county Expenditure Child Health o/w Child Health				SECTIO	N A: COUNTY	FINANCIAL SITI	JATION	-		
o/w CDF CDF Other (Add lines Delow and specify) below and specify) County Expenditure menditure O/w menditure County Expenditure menditure O/w child Health Maternal Health Maternal Health		Funds Received by the County/Constituency	Funds Received (all sources)	Ksh/						
Other (Add lines below and specify) County Expenditure O/w O/w Child Health Child Health		w/o	CDF	Ksh/						
County Expenditure o/w child Health Child Health Maternal Health			Other (Add lines below and specify)	Ksh/						
County Expenditure penditure o/w	1230.35									
o/w Palth Child Health Maternal Health		County Expenditure	and the second se	Ksh/						
Child Health Maternal Health		w/o								
Maternal Health			Child Health	Ksh/						
			Maternal Health	Ksh/						

										ACE
										DATA SOURCE
										TOTAL
				1						NUL - APR
										JAN-WAR
										OCT- DEC
										JULSEPT
Ksh/	Ksh/	Ksh/	Ksh/	Ksh/	Ksh/	Ksh/	Ksh/	Ksh/		UNIT
Nutrition Programmes	HIV/AIDS Programmes	Education	Environmental Sanitation	Housing	Roads	Water	Sanitation	Security	Other (Add lines below and specify)	INDICATOR
										CONSTITUENCY RESULT
										No.

								APR - JUN DATA SOURCE
								JAN-MAR
								OCT- DEC
								JUL-SEPT
К	*	8	R	%	×	No.	*	UNIT
Roads Repaired/ Resurfaced/Graded	Households with Electricity Connection	Households receiving piped water or water from a protected source (available within 1 Km walking)	Households with Access (individual or shared) to Toilet Facilities	Households Assessed as Requiring Food Ald	Police: Population Ratio	Violent Crimes Committed	GER Primary	INDICATOR
Road Conditions	Access to Electricity	Access to Clean Water	Sanitation	Hunger	Security		Primary Enrollment	OUTCOME OR OUTPUT
i	2.	ei	4.	Ś	9	7.	œ	No.

COUNTY / CONSTITUENCY MONITORING

				1	;		
%	No.	No.	No.	No.	8	No.	%
Student: Jeacher Ratio	Deaths to Children Under 1 yr.	Deaths to Children Under 5 years	Children Under 1 yr Fully Immunized	Maternal Deaths	Hospital Discharges for Malaria	HIV/AIDS-related Deaths	Youth Unemployed ¹
Education Quality	Infant Mortality	Childhood (U-5) Mortality	Immunization Levels Children Under 1 yr Fully Immunized	Maternal Mortality	Malaria Hospitalizations	HIV/AIDS Prevalence	Economically Active Youth
ň	10.	11.	11.	11.	12.	13.	14.

5

Prepared by: (Name and Designation)

Approved by: (Name and Designation)

Estimate

96

NATIONAL REPORTING FRAMEWORK GENDER MONITORING

PART IV

INVOLUTIONE		CIMIL	antiave.		INSELINE	B013/14	14	2014/31	-	20,2116	10	R	11/3102	100	2017718	ARCNEY Reconciliate	
	INDICATORS		ATAR			ACTUAL TANSET	3.0.0	ACTUAL TANGET	TANGET	ACTUAL	ACTUAL VANSET	ACTION	TANGET	ACTUAL TANGET ACTUAL TANGET	TAMET	fur hopering	DATA SOUNCE
POVERTY AND NUTRITION	TRITION																
Auduced Powerty	The Property Levels (Propulation below Proverty Line)		3005		4		4		л		35		g		9	Ministry of Devolution 6. Planoing	KIP9NA Annual Extimates
Reduced Hunger		Miler	102 *		25		1		15		12		15		10	Ministry of Devolution & Planning	ALT'S reports
	Of Which, Fermine Headed Households Assessed in Need of Food Aud	.15	2007/08				Ë				Ŧ		i				
Increased Gendler Equality	der Proportion of women recruited in publik sector	N E	2012		R		g		*		1			1	ŧ	Ministry of Decelution 8. Planning	
	Women in Job Groups N and above	×	2012	a			Ē		r		4			1			
Improved Livelbooch of Soundruth tading care of Orphans and other Vulnerable Orbitren			the	μî.	2.88		E	~	EI		10.2		100		87	Minutey of Devolution & Personag	Social printection records
	Of Which, human marked Households with, OVCS receiving cash transfers	×	tiot			3					(1		-		E	Ministry of Develution & Planoing	Social protection records
	OF Which, Child- Headed Households with OVCs receiving cash Basufers	*	3012		- 24		1		- 10		6		1		t.		Social protection records
Economic Empowerment		×	2002	9	11.11		i.		Ŧ				ġ.		1	Ministry of Labour, Social Security & Services	KNUS Censos & Survey Data
	Fernals Un- sumployment Rates		2002	A	14.3		1		Ŧ		ηŧ.		i.		1	Minutry of Labour, Social Security R. Services	ENBS Comus & Survey Data
Ingroved Deelhoods of subserable groups		di di	2102	×	8	×	8		8000	843	11,000		32,000			Ministry of Labour, Social Security & Services	Annual Reports
	Of When, Households with Disabled Persons Receiving Cash Disaders	×														Minutry of Labour, Social Security & Services	Annual Reports

GENDER MONITORING

-		-	-		-	-						-	- 1		
	DATA SOURCE												1	Education Report	Education Report
a grant of a contract of	AGENCY Responsible	Sun and we are	Ministry of Lands, Housing & Urban Development	Ministry of Lands, Housing & Urban Development		Ministry of Health	Ministry of Health	Ministry of Health	Minestry of Health	Ministry of Health	Ministry of Nexth			Ministry of Education, Science & Technology	Ministry of Education, Science & Technology
1		TARGET	000'000	×		22	- 057	19	8	16	un	ť		(L)86 (N)86 (L)86	99.4(P)
and the	201/18	ACTUAL				1									
1000	2016/17	TANGET	200,000	Υ.		9	202	8	8	8	in	3		(4)88 (0)00 (1)88	(4)676 (N)076 (N)076
	22	ACTUAL													
	u	TARGET	oction			95	805	28		8	-	Ŧ		(4)5.87 (M)2.97	(1)506 (M)0.928 (M)0.928
	2015/16	ACTUAL													
		TARGET	200,000	-		09	Z	12	2	00	Ot	9		70(M) 70(M) 60(F)	86.2(T) 84(N) 88.4(P)
1000	2014/15	ACTUAL													
	10	TANGET A	200/0002			15	8	89	s	59	#			(4)65 (W)19 (L)09	81.5(T) 79.8(M) 83.7(F)
	#1/EXOR	ACTUAL										1.			
	INCIDENT					W	181	8		н	ŝ	in .		(4)675 (W)ENS EDEES	76.6(T) 73.6(M) 80(P)
	*	YEAR	202	2012	RAIDITY	2017	2012	2012	TIM	2012	2013	2012		2012	2012
	UNIT B		2		V AND MD	/000	000'00/		z	/000	attio 4	Auto		*	*
-	OUTCOME 1	INDICATORS	Housing Units Constructed Armadir	Of Which, Houseley Units Allocated to Fernate Insaded Household	THORSE AND MATERNAL MORTALITY AND MOREIDITY	U-5 Monality Natio	Maternal Mortolity	Sulted Attendant at Birth	Children under 1 year fully	U-5 Mortality Rate	Proportion of inpatients with Malana	Of which, Female In-patients with Mataria		NER (Early Doldhand)	Primary to Secondary Transition Rates
		PLAN OUTCOME	Increased Access to Housing		UT UNDER S AND M	Ristaced Under 5	Anternal	n of Skilled		Nethored Under 5 Montality	Reduced Mararia Incidence		EDUCATION	Increased Net Enrolment in Early Childhood Education	of hool ing on to kehool
-	-	-			INCA.								EDUK		

MOICATORS		YEAR	NALUE			2014/15	12	2015/16	16	R	2016/17	TOL	3017/18	AGENCY Respensible	Marks adverse
				ACTUML	TARGET	ACTUAL TARGET	TARGET	ACTUAL TARGET	TARGET	ACTUAL	ACTUAL TARGET	ACTUAL	TABGET	fise Reporting	STATA SOURCE
geomdary to University Planation Rams		2002	118.239(Y) 10,775(M) 43,884(M)		ж.	4	4							Ministry of Educations, Science & Technology	Education Report
visional Primary Scontassi Tuorba	(0)	2012	171.643(T 1 1 193,7556(M)			+	1		ī					Ministry of Education, Science & Technology	Lineation Report
of Which, female paned firmury school feachers	и.	2012	PRISENTING						i					Ministry of Education, Science & Tachnology	Education Report
witt Ethenkowst Runte genoendary School Ashi, Regioni		2102	(1)E134 (4)E134 (4)E134		47.5(T) 49.2(M) 45.8(F)		(4)EES (W)2.95 (L)0755		62.5(T) 64.2(N) 60.8(T)		(4) 8 89 (W) 2 12 (1) 0 02		77.A(T) 79.2(M) 75.8(H)	Ministry of Education, Science & Technology	Edintation Report
while ütersey have	e.	2012	615	613	64.6		65.0		20.8		74.6	2		Ministry of Education. Science & Technology	Ethication Report.
pernale Adult Unerney Rate		2012	543											Winstry of Inhumbon,	
								1				1		ABOUNDED I IN ANNAOC	transminn Report
HOV/AUDS Permitence Rans	*	2012	2		2	-	20		14		45		+	Ministry of Health	
servato HW/AUDS ppendatron Sate	×	1007	-0	i.	0.0		75		7.0		63		8.0	Ministry of Health	
pytients an ANVs.		2002	8		8		2		13		18	-	3	Ministry of Health	
Or Which, Fernades		2012	-		1		1		÷		- 4			Ministry of Health	
ACCESS TO ELECTRICITY, WATER AND SANITATION	ð							-					1		
Urdian Monstendidia urdian Access for Prived Watter	*	2012	08		œ		6		13		g		R	Minatry of Environment, Water & Netural Necources	
DJ Witch, Frencie matted Nonerolds w/P Azzenz to Ploed Witter	×.	2012	4		i.		4		ē.		1::		- E		
In the the second to the secon		202	\$				σ.		8		8		3	Minutry of Environment, Water B. Natural Records	

outre, Economic Survey 2008, pg 97 name, foomomic Survey 2008, pg 92

GENDER MONITORING

MEDIUM-TORM	OUTCOME	UNIT	INSCREEK	BASSING	2013/14	14	2014/15	-0	2013/116		201	2016/17	2017/118	181	AGENCY Responsible	DATA SCIENCE
FLAN OUTCOME	INDICATORS		TEAR	AMUNE	ACTUML TANGET		ACTUAL	TARGET	ACTUAL TARGET	TARGET	ACTUAL	TARGET	ACTUAL	TARGET	for Reporting	
	CH Which, Famale- Headed Hauseholdt with Access to Watur friem a Protected Source	:#:	2012	η.		4;		¥.	-	T.		÷.		¥.		
Increased Access to Samtation	Urtuen Households with Individual or Sharved Access to Trates Facilities	2	rnor	=		a		Ā		я	-	22	2	я	Minutry of Environment, Water & Natural Resources	Urban Honseholds with Individual or Shared Access to Toket Facilities
	Of Whish, Fernale- Headed Urban Housebelds with Housebelds or Shand Access to Tolert Footbes	*	2002	3		Ŧ		18	-	3		4	1			
	Rural Rouseholds with Individual or Shared Access to Todet Facilities		2012	Ja.	8.3	φ		2				7.5			Ministry of Environment, Weter & Natural Resources	
	Of Which, Formale- Headdot Rucal Househoths with Individual or Shared Access to Tohat Facilities	×	2012			1		2		1		1		1		
increased Access to Decretby	Households with new electricity Counctions		2002	20050012		200,000		200,000		200,000		200/000	-	200,000	Ministry of Exergit & Petroloum	Economic Survey
	Of Which, Female- Headed Heuseholds with Directricity Connections		THE		a l					100				9	Ministry of Energy & Petroloum	licensenic Survey
GOVERNMICE																
Guaranteed Security of Men and Women and their Property	Police Population	Ratio	202	1120		0051		1.480		1:450		1.450		1:450	Ministry of Interior B National Government Co-ordination	Guaranteed Security of Men and Women and their Property
Equitable Representation at Highest Levels	Women in Parlament	×	2013	-18		100		1		1		(4		10	Dark Of Parlament	
	Women in Senate	x	2023												Ministry of Devolution . and Planning	
	Women on County Assemblies	×	EIOE	15.84				7		11		- 40		8	Ministry of Devolution and Planning	
Equity in Distribution of	Youth (18-35 yr) Ruceing Support	×	2022	- 54		3		100		3		-1		3	Ministry of Devolution and Planning	

DATA SOURCE			CCK quarterly reports	CCK quarterly reports	CCK quarterly reports	CCK quarterly reports	DCX quarterly reports	CCX quarterly reports	CCK guarterly reports.	CCK quarterly reports		
AGENCY Responsible	for Reporting		Ministry of Information, CCK quarterly reports Communication & Technology	Ministry of information, Communication & Technology	Ministry of Information, Communication & Technology	Ministry of Information, Communication & Technology	Ministry of Information, Communication & Technology	Ministry of Information, Communication & Technology	Ministry of Information, Communication & Technology	Ministry of Information, Communication & Technology	Ministry of Labour, Social Security & Services	Ministry of Labour, Social Security & Services
/18	TARGET		100	8	100	R	100	15	100	11		22
2017/18	ACTUAL					4						
2016/17			8	œ	35	8	8	22	8	10	8	M
20	ACTUAL TANGET			-01								
	TARGET		100	8	90	a	8	10	8	6	g	EL
2015/16	ACTUAL TARGET											
8	TARGET		8	15	85	쾨	8	52	8	*	μ	п
2014/15	ACTUAL											
/14			8	175	8	24.5	64	8	9	s	R	r.
2013/14	ACTUAL TARGET											
BASELINE	VALUE		3 .		75	-	12		22		2	Ŕ
BASELINE	YEAR	-	2012	2012	2013	2012	2012	2012	2012	2012	2012	2012
UNIT			*	*	*		ж		×		*	
DUTCOME	INDICATORS	Fund	Households with Access to fiadios	Of Which, Female- Headed Rouseholds with Access to Radios	Households with access to TVs	Of Which, Fernale Headed Households with access to TVs	Population with Mobile Phones	Of Which, Female Population with Mobile Phones	Population Using the internet	Of Which, Female Population Using the Internet	Labour Force Participation Rate	Female Labour Force Participation Baro
MEDIUM-TERM	PLAN DUTCOME		improved Access to ICT Services Countrywide								Increased Size of Labour Force	

				a	PART IN: GENDER OUTCOME REPORTING FRAMEWORK	ER OUTCO	ME REPOR	TING FRAM	AEWORK							
MEDIUM-TERM PLAN	ALIFERALE MINEATORS	UNIT	BASELINE	BASELINE	2013/14	14	2014/15	5	2015/16	16	20	2016/17	201	2017/18	AGENCY Responsible for	DATA
OUTCOME			YEAR	VALUE	ACTUAL TARGET		ACTUAL TARGET		ACTUAL TARGET		ACTUAL TARGET	and and a design of the local division of the local division of the local division of the local division of the	ACTUAL	TARGET	Reporting	SOURCE
ser Mainstreaming an	Gender Mainstreaming and Women Empowerment						145			10						
Enhanced commitment to gender equality	National budget allocation to national gender empowerment organs	ye.	2012	1	25	5	1.2	52		25		25		25	Ministry of Devolution & Hareing, TNT	Economic Survey
	Government procurement spend awarded to women, youth and PVID led enterprises	9K	2012	8.97	Pf.			90		8		8		8	Ministry of Devolution & Planning	Economic Survey
Reduce harmful cultural practices and gender based violence	Serual and Gender Based Violence (SGBV) reported	R	5005	26	22	5		34		23		22		12	Ministries of Devolution and Planning and Interior and National Coordination	KDHS
	Adolescent birth	×	6002	18	ы			jį		12		14		П	Ministry of Devolution & Planning, Ministry of health	2016
	Female Gentral Musliation (FGM) reported	×	6002	ы	R	9		19		54		R		8	Minisey of Deroution & Pluming, Ministry of sports and outure	KDHS
Empowerment of women to influence Decision Muking	 Women representation in decision making positions in the public service (recruited, appointed and promoted at job group P and above) 	*	2012			2		8		R		R		8	Metistry of Devolution and Planning / Department of Public Service / Meistry of Foreign Affairs and International Trade	Economic Survey
	Women representation in the national partament and county assemblies	×	2012	20(N) 32 (C)		R		33		#		R		8	Ministry of Labour, Social Security & Services	Economic Survey
	Gender Inequality Index	Index	2012	809:0		0.604		00910		0.596		0.592		0.586	Ministry of Devalution & Planning	Economic Survey

NATIONAL REPORTING FRAMEWORK HUMAN RIGHTS MONITORING

PART V


		and a second sec		annual l	and the second	And a		ALC: NO.		analysine.		MI	Muk/W	arizine.		activity theoremiste	
1	MEDIUM-TERM	OUTCOME MINE ATORS	INT	INLINE WALK	NALINE	SILINDA	-	10102		A LUN	-	and and a second	NAME OF TAXABLE PARTY			fur Kaparity	DATA SOURCE
2		Children into			A DESCRIPTION OF	ACTUAL TARGET	-	ACTUAL TANGET	TANGET	ACTIMAL TAMBET	TARISET	ACTUAL TARGET ACTUAL	TARGET	ACTUAL	TANGET		
ERT	POVERTY AND NUTRITION	10															
-	Reduced Powerty	Presenty Levels (Proputation below Presenty Line)	×	2004	\$		q				xA		ц		8	Ministry of Devolution & Planning	RIPPIA Annual Estimatos
2	Rudaced Hunger	Itmanholds Assessed in immed of Footi Ald	Million	202	2		2		115		12		15		10	Minutry of Devolution & Planning	MCPB reports
13	increased therder Liquidity	Proportian of screens recruited in public sector		2017	8				36		98				8	Ministry of Devolution & Planning	
E Se Bitt	treproved Doubleoch of Nouseholds taking rane of Orginers and other Vulnerable chidnes	Eligible Foundedda with DVCs receiving cash randles		1107	888 S		\$22		E CI		19.2		30.7	~	32.7	Minitry of Devolution & Planning	Sacial protection records
44	Economic Empowerment	Un-Engloyment Partes	*	2102	11.11		T	-	1.		ń.		F		N.	Ministry of Labour, Social Security & Services	XNBS Census & Survey Data
112	Interoved Likelihoods of suffreeable groups	Eligible Hosserhuids with Vurhersbie Persons Receiving Cash Transfers		2102	900		000		30,000		31,000		32,000			Ministry of Labour, Social Secondry & Services	Arrival Reports
22	Nonesi Access to	Housing Unda Constructed Auroach	ź	TIOZ			000'007		200,000		200,000		200,005		100'000	Minatry of Lands, Housing & Urban Development	
N.	C, UNDER-5 AND 1	INFANT, UNDER-5 AND MATERNAL MORTALITY AND MOREDUTY	ULY AND N	VINCING												And the later of the later	
23	Notwood Under 5 Montailty	U-5 Mortality Rate	600/	2012	z		\$		60		8		90		38	Allowing to Allowing All	
12.5	Referred Maternal Mortality	Muternal Mortality Rate	000'00/		107		450		350		300		87		150	Ministry of Health	
1 2 2 4	Increased Propertion of Salled attendant at Birth			7997	43	36	*		R	=	36		3		\$	Minuth If Huddh	
1.8	Immunitation	Chidren under 1 year fully immunited		IIIZ	2		4		#		M		8		96	And the second s	
2.5	Reduced Under 5 Montating	U-5 Mertality fata	/000	2012	z		-8		8		3		9		8		
123	Reduced Maleta	Propertion of	and a	2012											3	Ministry of Health	

¹ Data Soaroe, KIBERS, pg 279

MEDIUM-TERM	DUTCOME	INNI	BASELINE	BASELINE	AL/ELOE	1/14	2014/15	*	2015/16	16	201	2016/17	201/1/18	18	AGENCY Resonsible	
theory on the second	SHOWNOW		YEAR	AALUE	ACTUAL	TANGET	ACTUAL	TANGET	ACTUML	TARGET	ACTUAL	TANGET	ACTUAL		fur Reporting	DATA SOURCE
	ispatients with Malaria			15		11		30		-				TANGET		
EDUCATION	1000		N.S.			NET	D	100							OKA TAN	
Increased Net Enrolment in Early Coldinood Education	NLR (Early Childhood)	*	1107	(1)(125 (4)(125 (4)(125		(1)69 (1)09		(1)000 70000 6003		(4)582 (W)5562 (11)62		(1)88 (W)68 (L)88	-	(11)16 (11)86 (11)86	Ministry of Education, Science & Technology	Education Report
Increased Properties of Primary School Leavens going on to Secondary School	Primary to Secondary Transition Rates	×	1011	71.6.6(T) 71.6(M) 80(F)		81.5(T) 79.5(M) 83.7(F)		86.2(T) 84(M) 88(M)		(4)076 (M)068 (N)068		(4)6 % (W)0 % (L)55		(d)vos lucións (L)vos	Ministry of Education, Science & Technology	Education Report
Increased Propertion of Secondary School Leavers gring on to University2	Secondary to University Franstion Nates		2012	(WINDLAND) () (WINDLAND) ()			i	+					1		Ministry of Education, Science & Technology	Education Report.
Improved Quality of Primary Education	Instruct Primary School Trachers3	8	2002	177,443(T) 93,056(M)		1	- 1				111		P		Maietry of Education, Science & Technology	Education Report
Sottained Environment of Secondary School Age Onidren in Ablus	Net Enrolment Nate (Secondary School - ASAL Region)		2012	(1)528 (1)528 (1)528 (1)528		47.5(T) 49.2(M) 45.8(F)		6/JE13 (6/JE13 (10/2/95	-	625(T) 64.2(M) 60.8(P)		70,0(T) 71,7(M) 68.3(F)		77.4(T) 79.2(M) 75.8(F)	Ministry of Education, Science & Technology	Education Report
Increated Adult Utteracy	Adult Uteracy Nate		2012	61.5	613	64.6		620		10.8		23.0			Ministry of Education. Science & Technology	Education Report
HIN/AIDS PREVALENCE						1000				Sec. 20	1000	1 Page		12	Substanting	
Reduced HIV Prevence	HIV/ADS Provations fam	*	rtor	1		97		×0		in		52	-		Minutely of Health	
Access to Miv Insulti- care services	Petrems on ARVs.		2012	8		58		92		-		8		8	Minkey of Health	
S TO RECINICITY,	ACCESS TO ELECTRICITY, WATER AND SANITATION	NOIL	Sub-S		1	12		and a			No. Star		100	1	Contraction of the second	
Improved Access to Safe Water	Heaverholds with Acress to Piped Watter	*	2102	60		a		2		49		3		R	Minstry of Water & Mater & Maturel Resources	
moresed Access to Senitation	Households with Individual or Shared Access to Tallet		Ħ	n		a		a.		я				R	Ministry of Environment, Watter & Hatwal Records	Urban Husseholds with Hidrodual or Shared

³ Senter, Economic Survey 2008, pg 57 ⁵ Senter, Economic Survey 2008, pg 52

	MEDIUM-TERM	DUTCOME	UNIT	BASELINE	BASELINE	2013/14	M	2014/15		2015/16		201	2016/17	2017/18	18	AGENCY Responsible	DATA SOURCE
Index <th< th=""><th>LAN OUTCOME</th><th>INDICATORS</th><th></th><th>YEAR</th><th>VALUE</th><th>ACTUAL</th><th></th><th></th><th></th><th>ACTUAL</th><th></th><th>ACTUAL</th><th></th><th></th><th>TARGET</th><th>for Reporting</th><th></th></th<>	LAN OUTCOME	INDICATORS		YEAR	VALUE	ACTUAL				ACTUAL		ACTUAL			TARGET	for Reporting	
Upper logicity Image logicity <thimage lo<="" td=""><td></td><td>Facilities</td><td></td><td></td><td></td><td></td><td></td><td></td><td></td><td></td><td></td><td></td><td></td><td></td><td></td><td></td><td></td></thimage>		Facilities															
Hete Description Bab Dist 150 160 <	creased Access to ectricity		×	2012	2950862		00'002		200,000		200,000		200,000		200,000	Ministry of Energy & Petroleum	Economic Survey
Matchele InterventionBand <td>NAME.</td> <td></td> <td></td> <td></td> <td></td> <td></td> <td></td> <td></td> <td></td> <td></td> <td>R</td> <td></td> <td></td> <td></td> <td></td> <td></td> <td></td>	NAME.										R						
Woments % 203 10 30 30 30 30 30 30 30 30 30 <t< td=""><td>uaranteed ecurity of Men and Vonsen and their hoperty</td><td>Police-Population</td><td>Ratio</td><td>2002</td><td>1520</td><td></td><td>1:500</td><td></td><td>1.480</td><td></td><td>1450</td><td></td><td>1450</td><td></td><td>1:650</td><td>Ministry of Interfor & National Government Co-ordination</td><td>Guaranteed Security of Men and Women and their Property</td></t<>	uaranteed ecurity of Men and Vonsen and their hoperty	Police-Population	Ratio	2002	1520		1:500		1.480		1450		1450		1:650	Ministry of Interfor & National Government Co-ordination	Guaranteed Security of Men and Women and their Property
Woment Source % 2013 55.4 <td>quitable Representation at Kehest Levels</td> <td>Women in Parlament</td> <td>×</td> <td>2013</td> <td>01</td> <td></td> <td>0</td> <td></td> <td>1</td> <td></td> <td>.1</td> <td></td> <td>8</td> <td></td> <td>œ</td> <td>Clerk Of Parlament</td> <td></td>	quitable Representation at Kehest Levels	Women in Parlament	×	2013	01		0		1		.1		8		œ	Clerk Of Parlament	
Wommen cuturely target No Wommen cuturely target No Model No Model No Model No Model No Model No Model Model <td></td> <td>Women in Senate</td> <td>*</td> <td>2013</td> <td></td> <td>Ministry of Devolution and Planning</td> <td></td>		Women in Senate	*	2013												Ministry of Devolution and Planning	
of the feeting segret Valit (14-37 vit) from Womer's x 2013 x 2013 x 2013 x 2014 x x from Womer's from Womer's x 2013 39 200 100 100 100 100 kennel with the form x 2013 75 39 200 75 100 kennel with the form x 2013 75 201 75 100 kennel with the form x 2013 75 201 70 200 kennel with the former x 2013 75 201 70 200 kennel with the former x 2013 75 201 70 200 kennel with the former x 2013 75 201 70 201 kennel with the former x 2013 75 201 70 70 kennel with x 2013 75 201 70 70 kennel with x 2013 75 70 70 70 kennel with x 2013 73 70 70 70 70 kennel with x 201 73 70 70		Women on County Assemblies	×	2013	15.64		a.						- 14		96	Ministry of Devolution and Planning	
Hutchrick with Access to Radios x 2012 54 100 10	iquity in Distribution of Resources	Youth (18-35 yr) Receiving Support from Womer's Fund	×	2012			A		ŧ.		1		1		-F	Mentary of Devolution and Planning	
Heselody with accession (b), secosion (b), secosion (b), between (b) x_1 x_{01} x_{01} x_{01} x_{01} y_{01}	Improved Access to CT Services Countrywide		*	2012	*		100		8		8		8		8	Ministry of information, Communication & Technology	ccX quarterly reports
Population with Model Phones x $z012$ 35 40 50 60 80 200 100 Model Phones x $z012$ 35 40 50 80 80 100 Model Phones x $z012$ 35 40 50 60 80 100 Model Phone x 2012 35 40 50 60 80 100 Model Phone x 2012 35 40 50 80 80 100 Participation flage 4 202 73 75 77 79 80 80 81		Households with access to TVA	*	2012	R		9		8		R		R		100	Ministry of Information, Communication & Technology	
Provision Using the Internet X012 35 40 50 60 80 100 How internet X 2012 73 75 71 75 73 75 71 73 80 81 81 81		Population with Mobile Phones	×	202	**		8		я		8		8		8	Ministry of Information, Communication & Technology	CCK quarterly reports
Lubouriance % 2012 73 75 71 79 80 81 Participation Nate % 2012 73 75 71 91 80 81		Population Using the Internet	×	2002	35		8		8		8		8		8	Ministry of Information, Communication & Technology	CCK quarterly reports
	ncreated Sae of abour Force	Labour Force Participation Rate	*	2012	R		ĸ				ę		8		18	Ministry of Labour, social Security & Services	



UWEZO FUND AHADI YETU - KAZI KWAKO





Monitoring and Evaluation Department P.O. Box 47697 - 00100, Nairobi, Kenya Tel: +254202227411 Ext 22199 Website: www.monitoring.go.ke Email: info@monitoring.go.ke

N

10