

THE NATIONAL TREASURY MONTHLY DEBT BULLETIN AUGUST 2021

I.I Introduction

The total nominal public and publicly guaranteed debt stock as at end August 202I was Kshs. 7,919.74 billion (63.9 per cent of GDP). Domestic debt stock was Kshs. 3,864.88 billion (31.2 per cent of GDP) equivalent to USD 35.18 billion while the external debt stock was Kshs. 4,054.86 billion (32.7 per cent of GDP) equivalent to USD 36.91 billion. Domestic and external debt stock accounted for 48.8 and 51.2 per cent of total debt stock respectively.

I.2 Movement in Exchange Rates

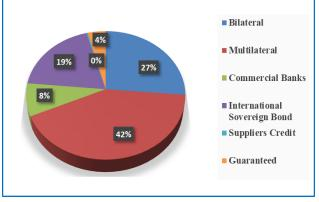
Kenya's public and publicly guaranteed debt is denominated in five major currencies namely the USD, Euro, Yen, Yuan and Sterling Pound. During the month, the Kenya shilling depreciated marginally against the US dollar, Euro, Japanese Yen and Chinese Yuan by I.2 per cent, 0.7 per cent, I.1 per cent and I.1 per cent respectively. However, against the sterling pound the Kenya shilling appreciated marginally by 0.04 per cent. The base¹ exchange rate for the aforementioned currencies notably the USD, Euro, Yen, Yuan and Sterling Pound was Kshs. I08.6I, Kshs. I28.69, Kshs. 98.89, Kshs. I6.81 and Kshs. I51.19 respectively.

I.3 Size of Public and Publicly Guaranteed External Debt

Overall, the National Government external debt stock increased by Kshs. 34.23 billion from Kshs. 4,020.63 billion in July 2021. Debt owed to bilateral creditors increased by Kshs. II.44 billion from Kshs. I,059.19 billion while multilateral debt increased by Kshs. I8.70 billion from Kshs I,678.53 billion. Commercial debt increased by Kshs. 2.31 billion from Kshs. I,124.20 billion during the same period. Publicly guaranteed external debt marginally increased from Kshs. 158.71 billion in July 2021 to Kshs. 160.50 billion in August 2021.

Multilateral, bilateral, commercial banks, International Sovereign Bond, supplier credit and the Guarantees account for 42 per cent, 27 per cent, 8 per cent, 19 per cent, 0.3 per cent and 4 per cent respectively (Chart I).

Chart I: External Debt Composition by Creditor Category as at end of August 2021 (Percentage of Total External Debt)

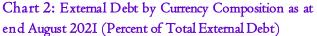


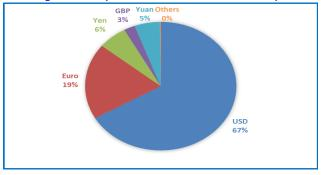


I.4 Currency composition of external debt

The proportion of external debt denominated in USD, Euro, Yen, Yuan and Sterling Pound was 67 per cent, 19 per cent, 6 per cent, 5 per cent and 3 per cent respectively. Other currencies accounted for 0.2 per cent of total external debt (Chart 2).

¹ End July 2021 is the base month for all parameters





Source: National Treasury

I.5 Actual Cumulative External Debt Service

The actual cumulative external debt service as at end August 202I was Kshs. 60.45 billion. External debt service during the month of August 202I was Kshs. 30.95 billion comprising principal and interest payments of Kshs. I5.87 billion and Kshs. I5.08 billion respectively. Cumulatively, debt service to bilateral creditors accounted for 43.4 per cent of the total debt service while commercial and multilateral creditors accounted for 43.8 per cent and I2.8 per cent respectively.

1.6 Government Domestic Borrowing

During the month of August 2021, Government securities amounting to Kshs. 180.00 billion were advertised. Bids worth Kshs. 190.55 billion were received comprising of Kshs. 85.91 billion and Kshs. 104.64 billion Treasury bills and bonds respectively. Bids worth Kshs. 164.19 billion were successful; out of which Kshs. 83.90 billion and Kshs. 80.29 billion were Treasury bills and bonds respectively. The monthly redemptions amounted to Kshs. 86.96 billion from Treasury bills (Chart 3). In aggregate, the exchequer received Kshs. 77.24 billion during the month.

Chart 3: Government Securities Performance from July 2020 to August 2021 in Kshs. Billions

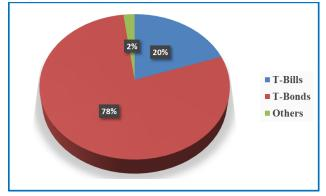


Source: National Treasury

1.7 Domestic Debt by Instruments

The distribution of domestic debt by instrument type shows that the ratio of bonds to bills was 78:20 while the Government overdraft at the Central Bank of Kenya, Tax Reserve Certificates and bank advances accounted for 2.0 per cent of domestic debt as at end of August 2021 (Chart 4).

Chart 4: Stock of Domestic debt instruments as at end August 2021 (Percentage of Total Domestic Debt)



Source: National Treasury

I.8 Net Domestic Financing

The net domestic financing as at end August 2021 was Kshs. 251.79 billion against an annual target of Kshs. 661.29 billion for FY 2021/22.

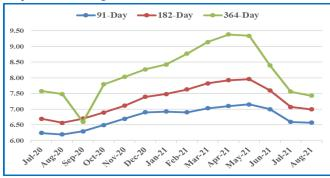
I.9 Cumulative Domestic Interest Payments

The actual cumulative domestic debt interest payment as at end of August 2021 stood at Kshs. 74.05 billion. For the month of August 2021, interest payments for Treasury bonds and bills amounted to Kshs. 30.28 billion and Kshs. 4.66 billion respectively. The interest payment on overdraft was Kshs. 0.13 billion.

I. 10 Average Interest rates for Treasury Bills

On average, interest rate for Treasury bills decreased during the month. The 9I-day, 182-day and 364-day Treasury bills decreased to 6.5 per cent, 6.9 per cent and 7.4 per cent from 6.6 per cent, 7.1 per cent and 7.6 per cent in July 2021 respectively as shown in Chart 5.

Chart 5: Average Interest rates for Treasury Bills from July 2020 to August 2021



Source: National Treasury

The average interest rates for the 91-day, 182-day and 364-day T-bills decreased marginally by 10, 20 and 20 basis points respectively.

I.II Average Time to Maturity for Treasury Bonds

The Average Time to Maturity (ATM) for Treasury Bonds during the month of August 2021 was 8.80 years.

ANNEX I: STOCK OF PUBLIC AND PUBLICLY GUARANTEED EXTERNAL DEBT BY SOURCE AS AT END AUGUST 2021 IN KSHSMILLIONS

BY SOURCE AS AT END AUG CREDITOR	Stock at the End J uly 2021	Stock at the End A ugust 2021	CHANGE
BILATERAL	J uly 2021	11 ugust 2021	
BELGIUM	13,605.22	13,481.99	(123.23)
AUSTRIA	1,441.65	1,440.33	(1.32)
DENMARK	475.7449464	479.12	3.37
FINLAND	1,223.21	1,231.79	8.58
FRANCE	92,120.20	92,785.99	665.79
GERMANY	32,421.20	32,263.00	(158.19)
ITALY	40,205.64	40,487.63	281.99
JAPAN	88,443.98	89,423.64	979.66
NETHERLANDS		-	
USA	1,415.78	1,374.36	(41.42)
SPAIN	15,315.48	15,230.10	(85.39)
Other PARIS CLUB	3,186.10	3,223.15	37.05
Other NON -PARIS CLUB	17,841.53	19,104.37	I,262.84
CHINA	751,497.97	760,104.79	8,606.82
Sub Total	1,059,193.71	1,070,630.27	11,436.56
MULTILATERAL			
ADB/ADF	330,706.59	336,135.61	5,429.02
EEC/EIB	23,058.72	23,198.30	139.58
IDA	1,081,414.26	1,092,198.85	10,784.59
IFAD	22,265.74	22,534.46	268.72
IMF	179,008.87	180,702.72	1,693.
Others	42,071.76	42,454.53	382.77
Sub Total	1,678,525.95	I,697,224.47	18,698.52
COMMERCIAL			
Commercial Bank	340,869.84	334,115.64	(6,754.2I)
International Sovereign Bond	771,122.48	780,089.78	8,967.30
Suppliers Credit	12,204.64	12,305.17	100.53
Sub Total	1,124,196.96	1,126,510.58	2,313.62
Total Central Government	3,861,916.62	3,894,365.32	32,448.70
GUARANTEED			
JAPAN	72,791.36	73,597.65	806.29
GERMANY	4,464.72	4,496.03	31.31
IDA (KR Concessionaire)			
Kenya Airways (Commercial Debt)	81,456.60	82,403.85	947.25
Sub Total	158,712.68	160,498	1,785
CENTRAL GOVERNMENT+ GUARANTEED TOTAL DEBT	4,020,629.30	4,054,862.85	34,233.55

Source: National Treasury

Information in this publication may be reproduced without restriction provided that due acknowledgement of the source is made.